



smart energy solutions

WhisperPower smart energy solutions



Emergency and medical vehicles



Commercial craft



Horse boxes and recreational vehicles



Sailing yachts



Autonomous power systems



Motor yachts



Defence vehicles



Demonstration vehicles, broadcast vehicles and special purpose trucks



Tailor made service

INTRODUCTION

THE WORLD OF WHISPERPOWER

PRODUCTS	ANID	CVCTEMC	END	N/ADINE	A DDI	ICATIONS
Phullula	AIVII	3131FW3	LUD	IVIADIIVE	APPL	ILAHUNS

-	Genverter power systems - variable speed	1(
-	Genverter power systems - hybrid technology	12
-	Marine generator systems - 3000/3600 rpm	14
-	Marine generator systems - 1500/1800 rpm	18
-	Installation accessories	25
-	Service kits	26
-	Electric propulsion for yachts	30
-	Hybrid propulsion & power systems	3

PRODUCTS AND SYSTEMS FOR MOBILE APPLICATIONS

-	Belt Power	42
-	Genverter power systems - variable speed	44
-	Genverter power systems - hybrid technology	46
-	Mobile generator systems - 3000/3600 rpm	48
-	Mobile generator systems - 1500/1800 rpm	53
-	Installation accessories	59

PRODUCTS AND SYSTEMS FOR LAND BASED APPLICATIONS

-	Portable Diesel generator	64
-	Genverter power systems - variable speed	65
-	Genverter power systems - hybrid technology	67
-	Custom made systems	69

PRODUCTS AND COMPONENTS FOR GENERAL USE

-	- Monitoring & control/instrumentation	7
-	- WBM High Precision Battery Monitor	7
-	- Energy Storage: AGM/GEL/Lithium ION batteries	7

GENERAL INFORMATION

	Custom fit with carriages & frames	7
_	Specialty products	7
-	Where to buy - service support	8
-	WarrantyPlan	8
-	Reference list	8
-	Marketing information	8
-	Contact information	8





power

Introducing:

The R&D specialists at WhisperPower develop intelligent, sustainable and above all innovative solutions for every product. One of their current areas of focus is the further development of hybrid technology and power electronics based systems. The use of high-tech mechatronics - the combination of mechanics and electronics - is always centre stage. This offers the foundation for eco-friendly reliability and compact. whisper-quiet generator systems that have the least possible impact on the environment.



This includes electrically controlled diesel engines that supply a constant power quality and optimal efficiency at any speed, resulting in minimal fuel consumption and negligible emissions. The exceptional production and assembly processes at WhisperPower combine our own expertise with outside support when necessary.



Part of the manufacturing process is performed in-house while others are outsourced to leading manufacturers and suppliers worldwide. At all times the entire process remains in the specialist hands of WhisperPower in order to ensure that each product meets the very strictest requirements. A responsible approach to energy is a vital aspect for WhisperPower. This is typified by our headquarters in the green Dutch province of Friesland, where we have been located since January 2009.



The building is a showcase for the very latest thinking in terms of energy-friendly sustainability and includes facilities such as solar cells and climate control based on an eco-energy recovery system. We save as much energy as possible in all our daily operations, using thermal storage for residual heat or power. Tours of these groundbreaking new premises are available upon request.



We are proud to introduce you to our company, WhisperPower. Established in 2007 by a highly experienced team of experts, the company has quickly developed into a reliable supplier of power systems that are successfully used all over the world. From China to the US, from Monaco to Stavanger, from Amsterdam to Santos Brasilia.

This catalogue presents the comprehensive WhisperPower product range

For land and maritime applications, for professional as well as recreational use. We offer a superb selection of advanced high-tech products that meet the very highest requirements.

From generators with capacities from 3.5 to 200 kVA and matching components to custom-composed systems and our series of innovative 'all-in-one' gensets.

Efficient, clean and sustainable systems

WhisperPower offers everything you need for an efficient, clean and exceptionally quiet power system: Smart energy solutions in every aspect. Our top-quality systems and components come with excellent warranty conditions backed up by a healthy global service network. Each product is characterised by its sustainable and reliable operation and exceptionally long life-span as WhisperPower provides premium quality and genuine value for money.



WhisperPower. Our Engineering Department develops smart solutions for all areas of the energy system, which serve as the foundation for innovative products and ensure you top quality and maximum efficiency.



smart energy solutions

A young but highly experienced company WhisperPower





The not-so-hidden force behind WhisperPower is Roel J. ter Heide, who has been professionally involved in the development of sustainable and independent power systems since the 1980s. In 2007 Roel and a team of experienced professionals gave a new impulse to his enthusiasm for this industry by establishing the independent company WhisperPower. The new and energetic company started off with a wealth of knowledge and experience; an excellent foundation for success. Ter Heide's focus is on innovative and sustainable generator systems. hybrid technology and, among other things, the further development of emission-neutral fuel cells. WhisperPower has already raised the global standard in the field of energy systems, and will continue to

do so in the future.

For small and large power demands

WhisperPower aims to be your reliable partner in energy. We offer a wealth of expertise to provide you with the best possible solutions. Road signs or household power, large-scale consumption for professional or recreational purposes, fire engines or tugboats; whatever your energy demands, WhisperPower can provide you with the most intelligent solution and an excellent service network.

Leading in sustainability and intelligent

WhisperPower is a global leader in the field of sustainability, with an ever-increasing range of 'all-in-one' Genverter systems; compact, efficient and, if possible, hybrid power systems that combine all the necessary functions. Generator, battery, inverter, switch system and power management; all components are perfectly balanced within a single smart system. One compact box provides a complete system that is easy to install without cabling or component issues.

Whisper-silent operation and low

With WhisperPower you achieve silent power generation with maximum efficiency and minimal emissions. Operation and power management are unprecedentedly easy thanks to the intelligent application of electronics and display technologies.

This makes every WhisperPower system easy to operate, even via remote control or wireless internet.

Global service network

Based on the widespread previous experience of the company founders, WhisperPower established a global network for distribution, sales and service within a short time. Our end users can count on professional support and all the service expected from a premium brand. Providing the necessary training and documentation, we ensure that every WhisperPower system and product is supported by an appropriate degree of expertise and experience.

Rest assured

Choosing WhisperPower gives you the assurance of the global WhisperPower WarrantyPlan. We continue to take responsibility for our products long after the delivery, just as parents do for their children.


WhisperPower has a great deal to offer, now and in the future, including the best possible solution for your energy demands. This catalogue is designed to introduce you to our complete range of silent, sustainable and independent power systems. We look forward to providing you with more personally tailored information!

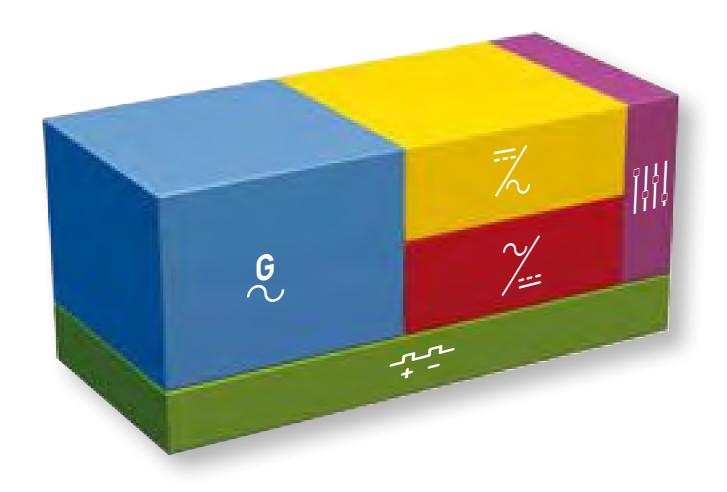


A well performing power system is an absolute must on commercial boats as well as on pleasure yachts. WhisperPower delivers the power with generator systems for all demands. Airco and heating, winches and commercial equipment, sensitive electronics and all that is needed for comfort. You are welcome to see for yourself, a complete installation has been fitted onboard the INDEPENDENCE, WhisperPower's test and demo motor yacht.



smart energy solutions





Concept explained All-in-one







HYBRID GENERATOR SYSTEM - GENVERTER SERIES

The WhisperPower M/W-GV 7i has been designed to combine the following power system functions in one box: a diesel generator with Permanent Magnet fly wheel alternator, a sine wave inverter, a switch-mode high efficiency 3-stage battery charger, a land power connection and an AC power distribution device. At low power demand the M/W-GV 7i will switch to the 2 kW (12 VDC) or 3.5 kW (24/48VDC) sine wave inverter (silent mode) and the diesel engine will be switched off. The unit has 12, 24 or 48 V DC charging capabilities for the main service bank. The inverter operates bi-directionally and will charge the battery in

case land power is available. At higher power demand the diesel generator will start automatically to re-charge the service battery and provide AC power to the various appliances. The diesel engine will rotate faster when more energy is required (max speed 3400 RPM) offering a maximum power of 3.8 kW + 2 to 3.5 kW provided by the battery and switches off when the battery is fully charged and switches back to a low 2400 rpm when the demand is low. The system operates with any battery: wet lead-acid, AGM, GEL and, later on, Lithium-ION.



BUILDING BLOCKS OF THE GV SYSTEM

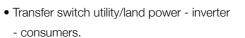
- I cylinder liquid cooled diesel engine with integrated permanent magnet fly wheel alternator.
- 230 V Sine Wave inverter supplies 2 to 3.5 kVA AC power at silent mode (12 kVA peak) and 3.8 kVA at generator mode.





• 3-stage switch-mode battery charger to

charge the 12/24/48 V DC service bank.



• Option: Battery to be mounted below the GV 7i.











smart energy solutions

M-GV 4 Basic Genverter

Variable speed generator





M-GV 4 Basic, service side



DDC control panel 'Digital Diesel Control', supplied as standard with all sets

Art. no.

41002005 M-GV 4 Basic 230 V / 3.8 kVA wet exhaust

AC SYSTEM SPECIFICATIONS

System output continuous 3.8 kW at max rpm 36 A Max output power Output voltage / frequency 230 V / 50 Hz 1) Harmonic distortion < 5% max. 2 units Parallel operation

ALTERNATOR SPECIFICATIONS

Permanent Magnet Alternator (PM) Type

RPM range 2500-3400 rpm

Efficiency

ENGINE SPECIFICATIONS

Engine WhisperPower

Number of cylinders

Capacity 300 cc

Engine cooling indirect watercooling 0.8 - 1.5 l/hr Fuel consumption (no load - full load) electrical - 12 Volt

Starter battery 12 V / 55 Ah (optional) 12 V Batterycharger included

REMOTE CONTROL FOR GENVERTER BASIC

40209102 DDC panel: Digital Diesel Control, standard for every Whisper generator standard

See page 73 for optional displays, controls and pc-link

ACCESSORIES FOR M-GV 4 BASIC, M-GV 4DC AND M-GV 7i

40230201	Water inlet kit 12.5 mm (1/2")	wet exhaust
40230272	Syphon breaker kit 12.5 mm (1/2")	wet exhaust
40230251	DELTA Exhaust kit 40 mm (15/8")	wet exhaust
40230261	DELTA Water-gas separ. kit 40 mm (15/8")	wet exhaust

1) 120 V / 60 Hz optional, available late 2011



NEW

See page 42 for our Belt Power Belt driven generator (3.5 & 5 kW)

DIMENSIONS & WEIGHT

Length: 630 mm Width: 480 mm Height: 520 mm

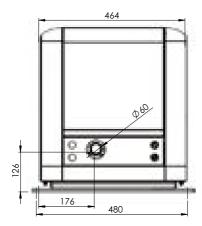
Dry weight: 92 kg Ø 15/8 inch BSP Dry exhaust pipe:

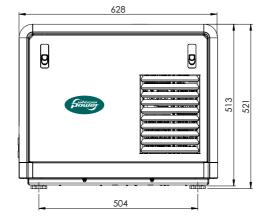
thread



smart energy solutions

INSTALLATION **DRAWING M-GV 4 BASIC**





M-GV 4DC **Genverter**

DC generator / Battery charger



DC Generator / Battery charger





DDC control panel 'Digital Diesel Control', supplied as standard with all sets

DIMENSIONS & WEIGHT

Length: 630 mm Width: 480 mm Height: 520 mm

Dry weight: 80 kg Dry exhaust pipe: Ø 15/8 inch BSP

thread



smart energy solutions

Art. no.

41003005 M-GV 4DC available from Q4-2011

DC SYSTEM SPECIFICATIONS

Input voltage (grid) 90 - 260 VAC 47 - 63 Hz Input frequency (grid) 24 VDC or 48 VDC Battery voltage, nominal

150 A at 24 VDC or 75 A / 48 VDC Battery charging current Charge characteristic 3-step, IUoUo, temp. compensated

ALTERNATOR SPECIFICATIONS

Permanent Magnet Alternator (PM) Type

Continuous rated power 3000 rpm Efficiency

RPM variable speed or fixed

ENGINE SPECIFICATIONS

WhisperPower Engine Cylinder

300 cc Capacity

indirect watercooling Engine cooling 0.8 - 1.5 l/hr Fuel consumption (no load - full load)

Starting electrical Starter battery 12 V / 55 Ah (optional)

included 12 V Batterycharger

REMOTE CONTROL FOR GENVERTER 4DC GENERATOR

40209102 DDC panel: Digital Diesel Control, standard for every Whisper generator

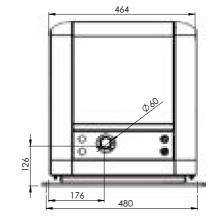
standard

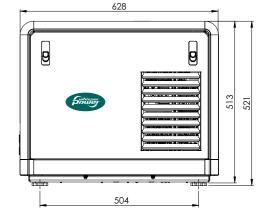
FOR ACCESSORIES SEE M-GV 4 BASIC (PAGE 10)

EXAMPLE OF USE: GENVERTER M-GV 4DC



INSTALLATION **DRAWING M-GV 4DC**





M-GV 7i **Genverter** Hybrid generator variable speed





Genverter Power Centre (inverter/battery Charger)



Genverter M-GV 7i Monitoring & Control panel: Generator Control (DDC), Extended Inverter / Charger Control + Ah

Art. no.

41004205 M-GV 7i 230 V / 3.8 kVA + 2.0 kVA 12 VDC Combi, wet exhaust 1) 41004405 M-GV 7i 230 V / 3.8 kVA + 3.5 kVA 24 VDC Combi, wet exhaust 1) 41004805 M-GV 7i 230 V / 3.8 kVA + 3.5 kVA 48 VDC Combi, wet exhaust 1)

> Variable speed 2400-3400 rpm

7 kW / 24/48 VDC, 5.8 kW / 12 V models Combined system output

Generator power (running engine)

2.0 kVA / 12 V, 3.5 kVA 24/48 VDC Silent power (inverter mode)

INVERTER / GENERATOR SPECIFICATIONS

Peak output AC Nominal voltage AC 230 Vac Nominal current AC (combined) 30.0 A 50.0 Hz Nominal frequency AC Thd nominal operation AC <5% 0.1 - 1 Leading or lagging power factor Parallel use (multiple systems) Not possible Capacity (starter) battery (AGM) 12 V 55 Ah Starter battery charge current 10 A maintenance charger

BATTERY CHARGER SPECIFICATIONS

12V model 100A, 24V model 90A, 48V model 50A Charge current

Charge characteristic 3-step, IUoUo AC Shorepower 190 - 260 Vac Temperature sensor

MECHANICAL SPECIFICATIONS

Cooling indirect watercooling

Max. Operation angle (in all directions)

Temperature range operational -20°C to 60°C

Max. 95% relative humidity, none condensing Relative humidity

Remote control Genverter 7i Control

DIESEL ENGINE

Engine model Whisper WP1

Number of cylinders

Cylinder capacity 300 cc

Air consumption 0.42 m³/min @3000rpm indirect watercooling Engine cooling Fuel consumption (no load-full load) 0.8-1.5 ltrs/hrs

FOR ACCESSORIES SEE M-GV 4 BASIC (PAGE 10)

1) Delivered with separate Combi inverter / charger cabinet HxWxD 500 x 316 x 360 mm Weight appr. 20 Kg.

DIMENSIONS & WEIGHT

Generato	r	Combi - encl	
Length:	630 mm	500 mm	
Width:	480 mm	360 mm	
Height:	520 mm	300 mm	

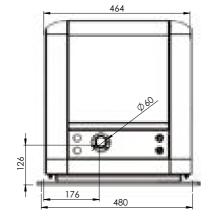
Dry weight: 92 kg

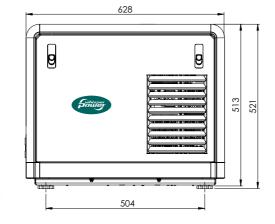
Dry exhaust pipe: Ø 15/8 inch BSP inner thread



smart energy solutions

INSTALLATION DRAWING M-GV 7i







GV 7i Genverter

M-SC 3.5 **Diesel generator** 3.000 RPM Super Compact series







DDC control panel 'Digital Diesel Control', supplied as standard with all sets

Art. no.

40900600 M-SC 3.5 230 V / 50 Hz MARINE wet exhaust 41200500 M-SC 3.5 230 V / 50 Hz MARINE/MB wet exhaust

MAIN SPECIFICATIONS

Nominal power 2) 3 kW at 3.000 RPM Nominal voltage 3) 230 V - 13 A 50 Hz Output frequency Power factor / cos phi Voltage tolerance ± 7% Frequency tolerance (Hz) ± 5% Voltage regulation capacitor Starter battery 12 V (Optional) Battery charge current auxiliary winding 4 A Alternator water-cooled, no brushes, synchronous 58 dBA

SPECIFICATIONS DIESEL ENGINE

Sound level 4)

Engine model 0060 Number of cylinders 276 cc Cylinder capacity 72 x 68 mm Bore & stroke 0.38 m³/min Air consumption Engine cooling oil-cooled Fuel consumption (no load - full load) 0.7-1.2 I/hour

REMOTE CONTROL FOR WHISPER GENERATOR

40209102	DDC panel: Digital Diesel Control, standard fo	r every Whisper generator	standard
40209102	Additional 2nd panel: DDC panel/slave version	n for second start/stop location	plus price
	See page 73 for optional displays, controls an	nd nc-link	

ACCESSORIES & OPTIONS

40900606	M-SC 3.5 230 V / 50 Hz MARINE	ungrounded, wet exhaust
40900655	M-SC 3.5 120 V / 60 Hz MARINE	USA version, wet exhaust
40230201	Water inlet kit 12.5 mm (1/2")	wet exhaust
40230272	Syphon breaker kit 12.5 mm (1/2")	wet exhaust
40230251	DELTA Exhaust kit 40 mm (15/8")	wet exhaust
40230261	DELTA Water-gas separ. kit 40 mm (15/8")	wet exhaust
40230207	Base plate kit M-SC 3.5	
40230217	Anti-vibration mounts, up to 280 kg	

2) peak power 200% 3) 120 V-240 V / 50 or 60 Hz available as well 4) at 7 mtrs

M-SC 6 Diesel generator 3.000 RPM Super Compact series



M-SC 6 in metal sound shield





M-SC 6P in polyester sound shield

Art. no.

41102005	M-SC 6 230 V / 50 Hz MARINE	wet exhaust
40902005	M-SC 6 230 V / 50 Hz MARINE P	wet exhaust

MAIN SPECIFICATIONS

Nominal power 2)

Nominal voltage 3)	230 V - 22 A
Output frequency	50 Hz
Power factor / cos phi	1
Voltage tolerance	± 5%
Frequency tolerance (Hz)	± 5%
Voltage regulation	capacitor
Starter battery	12 V (Optional)
Battery charge current	alternator 40 A

Alternator water-cooled, no brushes, synchronous

5 kW at 3.000 RPM

Sound level 4) 56 dBA

SPECIFICATIONS DIESEL ENGINE

Engine model	L2E
Number of cylinders	2
Cylinder capacity	635 cc
Bore & stroke	2 x 76 x 70 mm
Air consumption	0.95 m³/min
Engine cooling	indirect watercooling
Fuel consumption (no load - full load)	1-2 5 I/hour

REMOTE CONTROL FOR WHISPER GENERATOR

0209102	DDC panel: Digital Diesel Control, standard	for every Whisper generator	standard
0209102	Additional 2nd panel: DDC panel/slave version	ion for second start/stop location	plus price
	See page 73 for optional displays, controls	and pc-link	

ACCESSORIES & OPTIONS

41102006	M-SC 6 230 V / 50 Hz MARINE	ungrounded, wet exhaust
41102030	M-SC 6 230 V / 50 Hz MARINE	keelcooling, dry exhaust
41102055	M-SC 6 120/240 V / 60 Hz MARINE	USA version, wet exhaust
40230211	Water inlet kit 20 mm (3/4")	wet exhaust
40230273	Syphon breaker kit 20 mm (3/4")	wet exhaust
40230251	DELTA Exhaust kit 40 mm (15/8")	wet exhaust
40230261	DELTA Water-gas separ. kit 40 mm (15/8")	wet exhaust
40230209	Base plate kit M-SC 6P	only for polyester version
40230217	Anti-vibration mounts, up to 280 kg	only for polyester version
40201303	Boxcooler kit	keelcooling, dry exhaust
40201320	Dry exhaust kit 1"	keelcooling, dry exhaust

2) peak power 200% 3) 120 V-240 V / 50 or 60 Hz available as well 4) at 7 mtrs

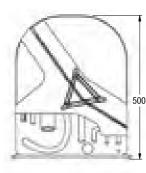
DIMENSIONS & WEIGHT

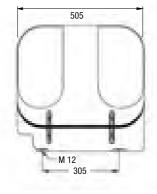
Length: 505 mm Width: 400 mm Height: 500 mm 97 kg Dry weight: Dry exhaust pipe: Ø 1 inch BSP Ø 40 mm Wet exhaust: top & side Location oil refill cap: Max. operating angle: 25° in all directions



smart energy solutions

INSTALLATION DRAWING M-SC 3.5







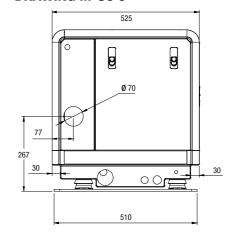
DIMENSIONS & WEIGHT

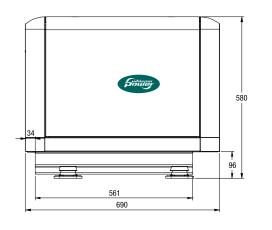
M-SC 6 M-SC 6P 660 mm Length: 690 mm Width: 525 mm 495 mm Height: 580 mm 550 mm Dry weight: 184 kg 178 kg Dry exhaust pipe: Ø 1 inch BSP Wet exhaust: Ø 40 mm Location oil refill cap: top & side Max. operating angle: 25° in all directions



smart energy solutions

INSTALLATION DRAWING M-SC 6





M-SC 8 Diesel generator 3.000 RPM Super Compact series



M-SC 8 in metal sound shield





M-SC 8P in polyester sound shield

Art. no.

41103005 M-SC 8 230 V / 50 Hz MARINE wet exhaust 40903005 M-SC 8 230 V / 50 Hz MARINE P wet exhaust

MAIN SPECIFICATIONS

Nominal power 2) 6,4 kW at 3.000 RPM Nominal voltage 3) 230 V - 28 A Output frequency 50 Hz Power factor / cos phi ± 5% Voltage tolerance 4) ± 1% Frequency tolerance (Hz) 4) Voltage regulation capacitor 12 V (Optional) Starter battery Battery charge current alternator 40 A

Alternator water-cooled, no brushes, synchronous

Sound level 5) 56 dBA

SPECIFICATIONS DIESEL ENGINE

Engine model L2E

Number of cylinders 2

Cylinder capacity 635 cc

Bore & stroke 2 x 76 x 70 mm

Air consumption 0.95 m³/min

Engine cooling indirect watercooling

Fuel consumption (no load - full load) 1-2.5 l/hour

REMOTE CONTROL FOR WHISPER GENERATOR

40209102 DDC panel: Digital Diesel Control, standard for every Whisper generator standard
40209102 Additional 2nd panel: DDC panel/slave version for second start/stop location
See page 73 for optional displays, controls and pc-link

ACCESSORIES & OPTIONS

41103006	M-SC 8 230 V / 50 Hz MARINE	ungrounded, wet exhaust
41103055	M-SC 8 120/240 / V 60 Hz MARINE	USA version, wet exhaust
40230211	Water inlet kit 20 mm (3/4")	wet exhaust
40230273	Syphon breaker kit 20 mm (3/4")	wet exhaust
40230251	DELTA Exhaust kit 40 mm (15/8")	wet exhaust
40230261	DELTA Water-gas separ. kit 40 mm (15/8")	wet exhaust
40230209	Base plate kit M-SC 8P	only for polyester version
40230217	Anti-vibration mounts, up to 280 kg	only for polyester version
40201303	Boxcooler kit	keelcooling, dry exhaust
40201320	Dry exhaust kit 1"	keelcooling, dry exhaust

2) peak power 200% 3) 120 V-240 V / 50 or 60 Hz available as well 4) controlled by electronic governor 5) at 7 mtrs

M-SC 10 Diesel generator 3.000 RPM Super Compact series



M-SC 10 in metal sound shield





M-SC 10P in polyester sound shield

Art. no.

41104005 M-SC 10 230 V / 50 Hz MARINE wet exhaust 40904005 M-SC 10 230 V / 50 Hz MARINE P wet exhaust

MAIN SPECIFICATIONS

Nominal power 2)

Nominal voltage 3)

Output frequency 3)

Fower factor / cos phi

Voltage tolerance 4)

Frequency tolerance (Hz) 4)

Voltage regulation

Starter battery

Battery charge current

230 V - 40 A

50 Hz

1

1

25%

± 1%

Capacitor

12 V (Optional)

alternator 40 A

Alternator water-cooled, no brushes, synchronous

9.4 kW at 3.000 RPM

Sound level 5) 58 dBA

SPECIFICATIONS DIESEL ENGINE

Engine model

Number of cylinders

3

Cylinder capacity

952 cc

Bore & stroke

3 x 76 x 70 mm

Air consumption

Engine cooling

L3E

3

1.43 m³/min

Indirect watercooling

Fuel consumption (no load - full load) 1-4 l/hour

REMOTE CONTROL FOR WHISPER GENERATOR

40209102 DDC panel: Digital Diesel Control, standard for every Whisper generator standard
40209102 Additional 2nd panel: DDC panel/slave version for second start/stop location
See page 73 for optional displays, controls and pc-link

ACCESSORIES & OPTIONS

41104006 M-SC 10 230 V / 50 Hz MARINE ungrounded, wet exhaust 41104055 M-SC 11 120/240 V / 60 Hz MARINE USA version, wet exhaust 40230211 Water inlet kit 20 mm (3/4") wet exhaust 40230273 Syphon breaker kit 20 mm (3/4") wet exhaust 40230251 DELTA Exhaust kit 40 mm (15/8") wet exhaust 40230261 DELTA Water-gas separ. kit 40 mm (15/8") wet exhaust 40201303 Boxcooler kit keelcooling, dry exhaust 40201875 Dry exhaust kit 11/2" keelcooling, dry exhaust

2) peak power 200% 3) 120 V-240 V / 50 or 60 Hz available as well 4) controlled by electronic governor 5) at 7 mtrs

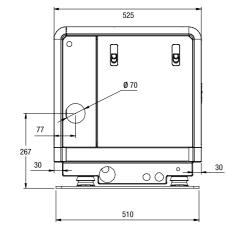
DIMENSIONS & WEIGHT


M-SC 8P M-SC8 Length: 690 mm 660 mm 525 mm 495 mm Width: Height: 580 mm 550 mm 184 kg 178 kg Dry weight: Dry exhaust pipe: Ø 1 inch BSP Wet exhaust: Ø 40 mm top & side Location oil refill cap: Max. operating angle: 25° in all directions



smart energy solutions

INSTALLATION DRAWING M-SC 8





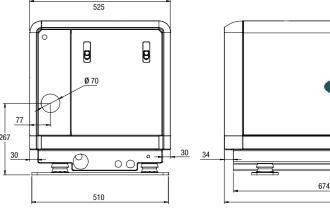
DIMENSIONS & WEIGHT

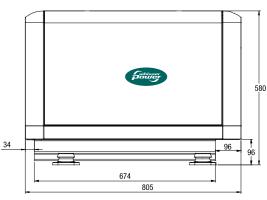
M-SC 10P M-SC 10 Length: 805 mm 810 mm Width: 525 mm 525 mm Height: 580 mm 615 mm 215 kg 210 kg Dry weight: Dry exhaust pipe: Ø 1.5 inch BSP Ø 40 mm Wet exhaust: Location oil refill cap: top & side Max. operating angle: 25° in all directions



smart energy solutions

INSTALLATION DRAWING M-SC 10





M-SQ 6 Diesel generator 1.500 RPM Super Quiet series







DDC control panel 'Digital Diesel Control', supplied as standard with all sets

Art. no.

41105005 M-SQ 6 230 V / 50 Hz MARINE wet exhaust

MAIN SPECIFICATIONS

5.7 kW at 1.500 RPM Nominal power 2) 230 V - 25 A Nominal voltage 3) 50 Hz Output frequency Power factor / cos phi ± 5% Voltage tolerance 4) Frequency tolerance (Hz) 4) ± 1% Voltage regulation capacitor 12 V (Optional) Starter battery alternator 40 A Battery charge current

Alternator water-cooled, no brushes, synchronous

Sound level 5) 51 dBA

SPECIFICATIONS DIESEL ENGINE

Engine model

Number of cylinders

Cylinder capacity

Bore & stroke

Air consumption

Engine cooling

Fuel consumption (no load - full load)

L3E

3

3

3

4

952 cc

3 x 76 x 70 mm

0.8 m³/min

indirect watercooling

1-3 l/hour

REMOTE CONTROL FOR WHISPER GENERATOR

40209102 DDC panel: Digital Diesel Control, standard for every Whisper generator standard 40209102 Additional 2nd panel: DDC panel/slave version for second start/stop location See page 73 for optional displays, controls and pc-link

ACCESSORIES & OPTIONS

41105006	M-SQ 6 230 V / 50 Hz MARINE	ungrounded, wet exhaust
41105030	M-SQ 6 230 V / 50 Hz MARINE	keelcooling, dry exhaust
41105055	M-SQ 6 120/240 V / 60 Hz MARINE	USA version, wet exhaust
40230211	Water inlet kit 20 mm (3/4")	wet exhaust
40230273	Syphon breaker kit 20 mm (3/4")	wet exhaust
40230251	DELTA Exhaust kit 40 mm (15/8")	wet exhaust
40230261	DELTA Water-gas separ. kit 40 mm (15/8")	wet exhaust
40201303	Boxcooler kit	keelcooling, dry exhaust
40201875	Dry exhaust kit 11/2"	keelcooling, dry exhaust

2) peak power 200% 3) 120 V-240 V / 50 or 60 Hz available as well 4) controlled by electronic governor 5) at 7 mtrs

M-SQ 8 Diesel generator 1.500 RPM Super Quiet series







DDC control panel 'Digital Diesel Control', supplied as standard with all sets

Art. r

41106005 M-SQ 8 230 V / 50 Hz MARINE wet exhaust

MAIN SPECIFICATIONS

Nominal power 2) 8 kW at 1.500 RPM 230 V - 35 A Nominal voltage 3) Output frequency 50 Hz Power factor / cos phi ± 5% Voltage tolerance ± 5% Frequency tolerance (Hz) Voltage regulation capacitor 12 V (Optional) Starter battery alternator 50 A Battery charge current

Alternator water-cooled, no brushes, synchronous

Sound level 4) 54 dBA

SPECIFICATIONS DIESEL ENGINE

Engine model S3L2

Number of cylinders 3

Cylinder capacity 1318 cc

Bore & stroke 3 x 78 x 92 mm

Air consumption 1.1 m³/min

Engine cooling indirect watercooling

Fuel consumption (no load - full load) 1-3 l/hour

REMOTE CONTROL FOR WHISPER GENERATOR

40209102 DDC panel: Digital Diesel Control, standard for every Whisper generator
 40209102 Additional 2nd panel: DDC panel/slave version for second start/stop location
 See page 73 for optional displays, controls and pc-link

ACCESSORIES & OPTIONS

41106006 M-SQ 8 230 V / 50 Hz MARINE ungrounded, wet exhaust 41106030 M-SQ 8 230 V / 50 Hz MARINE keelcooling, dry exhaust 41106055 M-SQ 9.5 120/240 V 60 Hz MARINE USA version, wet exhaust 40230211 Water inlet kit 20 mm (3/4") wet exhaust 40230273 Syphon breaker kit 20 mm (3/4") wet exhaust 40230252 DELTA Exhaust kit 51 mm (2") wet exhaust 40230262 DELTA Water-gas separ. kit 51 mm (2") wet exhaust 40201873 Boxcooler kit keelcooling, dry exhaust 40201875 Dry exhaust kit 11/2" keelcooling, dry exhaust

²) peak power 200% $\,$ ³) 120 V-240 V / 50 or 60 Hz available as well $\,$ 4) at 7 mtrs

standard

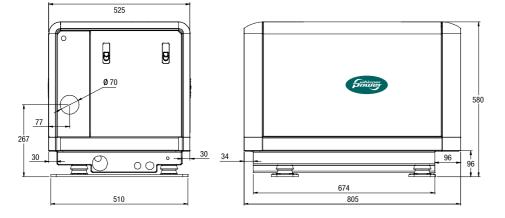
DIMENSIONS & WEIGHT

Length: 805 mm 525 mm Width: Height: 580 mm 240 kg Dry weight: Dry exhaust pipe: Ø 1.5 inch BSP Ø 40 mm Wet exhaust: top & side Location oil refill cap: Max. operating angle: 25° in all directions



smart energy solutions

INSTALLATION DRAWING M-SQ 6



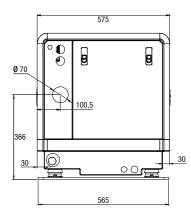
DIMENSIONS & WEIGHT

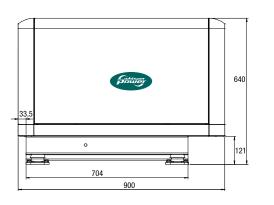
Length: 900 mm Width: 575 mm Height: 640 mm Dry weight: 334 kg Dry exhaust pipe: Ø 1.5 inch BSP Ø 51 mm Wet exhaust: Location oil refill cap: top & side Max. operating angle: 25° in all directions



smart energy solutions

INSTALLATION DRAWING M-SQ 8





M-SQ 10 **Diesel generator** 1.500 RPM Super Quiet series







DDC control panel 'Digital Diesel Control', supplied as standard with all sets

Art. no.

41109005 M-SQ 10 230 V / 50 Hz MARINE wet exhaust

MAIN SPECIFICATIONS

9.4 kW at 1.500 RPM Nominal power 2) 230 V - 40 A Nominal voltage 3) 50 Hz Output frequency Power factor / cos phi ± 5% Voltage tolerance 4) Frequency tolerance (Hz) 4) ± 1% Voltage regulation capacitor 12 V (Optional) Starter battery alternator 50 A Battery charge current

Alternator water-cooled, no brushes, synchronous

Sound level 5) 54 dBA

SPECIFICATIONS DIESEL ENGINE

S3L2 Engine model Number of cylinders 3 Cylinder capacity 1318 cc Bore & stroke 3 x 78 x 92 mm 1.1 m³/min Air consumption Engine cooling indirect watercooling Fuel consumption (no load - full load) 1-3 I/hour

REMOTE CONTROL FOR WHISPER GENERATOR

40209102 DDC panel: Digital Diesel Control, standard for every Whisper generator standard 40209102 Additional 2nd panel: DDC panel/slave version for second start/stop location See page 73 for optional displays, controls and pc-link

ACCESSORIES & OPTIONS

41109006	M-SQ 10 230 V / 50 Hz MARINE	ungrounded, wet exhaust
41109030	M-SQ 10 230 V / 50 Hz MARINE	keelcooling, dry exhaust
41109055	M-SQ 11 120/240 V / 60 Hz MARINE	wet exhaust, USA version
40230211	Water inlet kit 20 mm (3/4")	wet exhaust
40230273	Syphon breaker kit 20 mm (3/4")	wet exhaust
40230252	DELTA Exhaust kit 51 mm (2")	wet exhaust
40230262	DELTA Water-gas separ. kit 51 mm (2")	wet exhaust
40201873	Boxcooler kit	keelcooling, dry exhaust
40201875	Dry exhaust kit 11/2"	keelcooling, dry exhaust

2) peak power 200% 3) 120V-240 V / 50 or 60 Hz available as well 4) controlled by electronic governor 5) at 7 mtrs

M-SQ 12 **Diesel generator** 1.500 RPM Super Quiet series







DDC control panel 'Digital Diesel Control', supplied as standard with all sets

Art. no.

41107005 M-SQ 12 230 V / 50 Hz MARINE

Nominal power 2)

MAIN SPECIFICATIONS

Nominal voltage 3) 230 V - 52 A / 3-phase optional Output frequency 50 Hz Power factor / cos phi Voltage tolerance 4) ± 5% Frequency tolerance (Hz) 4) ±1% Voltage regulation capacitor Starter battery 12 V (Optional) alternator 50 A

water-cooled, no brushes, synchronous Alternator

12 kW at 1.500 RPM

Sound level 5) 55 dBA

SPECIFICATIONS DIESEL ENGINE

Battery charge current

S4L2 Engine model Number of cylinders 1758 cc Cylinder capacity 4 x 78 x 92 mm Bore & stroke Air consumption 1.5 m³/min Engine cooling indirect watercooling

1-4 I/hour Fuel consumption (no load - full load)

REMOTE CONTROL FOR WHISPER GENERATOR

40209102 DDC panel: Digital Diesel Control, standard for every Whisper generator standard 40209102 Additional 2nd panel: DDC panel/slave version for second start/stop location See page 73 for optional displays, controls and pc-link

ACCESSORIES & OPTIONS

41107006 M-SQ 12 230 V / 50 Hz MARINE ungrounded, wet exhaust 41107030 M-SQ 12 230 V / 50 Hz MARINE keelcooling, dry exhaust 41107305 M-SQ 12 230/400 V / 50 Hz MARINE wet exhaust, 3-phase 41107055 M-SQ 15 120/240 V / 60 Hz MARINE dual voltage, USA version 41107355 M-SQ 15 120/208 V / 60 Hz MARINE 3-phase, USA version 40230211 Water inlet kit 20 mm (3/4") wet exhaust 40230273 Syphon breaker kit 20 mm (3/4") wet exhaust 40230252 DELTA Exhaust kit 51 mm (2") wet exhaust 40230262 DELTA Water-gas separ. kit 51 mm (2") wet exhaust 40201873 Boxcooler kit keelcooling, dry exhaust 40201875 Dry exhaust kit 11/2" keelcooling, dry exhaust

2) peak power 200% 3) 120 V-240 V / 50 or 60 Hz available as well 4) controlled by electronic governor 5) at 7 mtrs

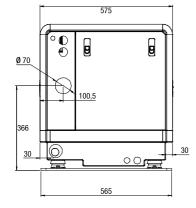
DIMENSIONS & WEIGHT

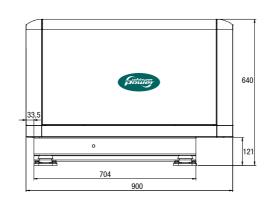
Length: 900 mm 575 mm Width: Height: 640 mm 334 kg Dry weight: Dry exhaust pipe: Ø 1.5 inch BSP Wet exhaust: Ø 51 mm top & side Location oil refill cap: Max. operating angle: 25° in all directions



smart energy solutions

INSTALLATION **DRAWING M-SQ 10**





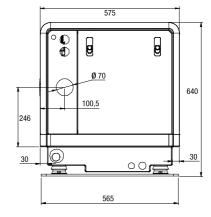
DIMENSIONS & WEIGHT

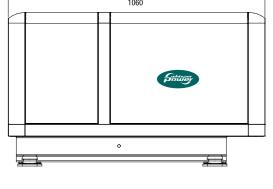
Length: 1060 mm Width: 575 mm Height: 640 mm Dry weight: 380 kg Dry exhaust pipe: Ø 1.5 inch BSP Ø 51 mm Wet exhaust: Location oil refill cap: top & side Max. operating angle: 25° in all directions



smart energy solutions

INSTALLATION **DRAWING M-SQ 12**





M-SQ 16 Diesel generator 1.500 RPM Super Quiet series







DDC control panel 'Digital Diesel Control', supplied as standard with all sets

Art. no.

41108005 M-SQ 16 230 V / 50 Hz MARINE

MAIN SPECIFICATIONS

Nominal power ²) 16 kW at 1.500 RPM Nominal voltage ³) 230 V - 70 A / 3-phase optional Output frequency 50 Hz

Power factor / cos phi

Voltage tolerance ± 5%

Frequency tolerance (Hz) ± 3%

Voltage regulation capacitor

Starter battery 12 V (Optional)

Battery charge current alternator 50 A

Alternator water-cooled, no brushes, synchronous

Sound level 4) 56 dBA

SPECIFICATIONS DIESEL ENGINE

Engine model S4Q2

Number of cylinders 4

Cylinder capacity 2505 cc

Bore & stroke 4 x 88 x 103 mm

Air consumption 2.1 m³/min

Engine cooling indirect watercooling

Fuel consumption (no load - full load) 1-5 l/hour

REMOTE CONTROL FOR WHISPER GENERATOR

40209102 DDC panel: Digital Diesel Control, standard for every Whisper generator standard
40209102 Additional 2nd panel: DDC panel/slave version for second start/stop location
See page 73 for optional displays, controls and pc-link

ACCESSORIES & OPTIONS

41108006 M-SQ 16 230 V / 50 Hz MARINE ungrounded, wet exhaust 41108030 M-SQ 16 230 V / 50 Hz MARINE keelcooling, dry exhaust 41108305 M-SQ 16 230/400 V / 50 Hz MARINE keelcooling, 3-phase 41108055 M-SQ 20 120/240 V / 60 Hz MARINE dual voltage, USA version 41108355 M-SQ 20 120/208 V / 60 Hz MARINE 3-phase, USA version 40230221 Water inlet kit 25 mm (1") wet exhaust 40230274 Syphon breaker kit 25 mm (1") wet exhaust 40230252 DELTA Exhaust kit 51 mm (2") wet exhaust 40230262 DELTA Water-gas separ. kit 51 mm (2") wet exhaust 40201874 Boxcooler kit keelcooling, dry exhaust 40201875 Dry exhaust kit 11/2" keelcooling, dry exhaust

2) peak power 200% 3) 120 V-240 V / 50 or 60 Hz available as well 4) at 7 mtrs

M-SQ 20 Diesel generator 1.500 RPM Super Quiet series







DDC control panel 'Digital Diesel Control', supplied as standard with all sets

Art. r

41101205 M-SQ 20 230 V / 50 Hz MARINE

MAIN SPECIFICATIONS

Nominal power 2)

Nominal voltage 3)

Output frequency

Power factor / cos phi

Voltage tolerance

Frequency tolerance (Hz)

Voltage regulation

20 kW at 1.500 RPM

230 V - 87 A

50 Hz

1

4 2%

4 3%

AVR

Starter battery 12 V (Optional)
Battery charge current alternator 50 A

Alternator air-cooled, no brushes, synchronous

Sound level 4) 58 dBA

SPECIFICATIONS DIESEL ENGINE

Engine model S4S

Number of cylinders 4

Cylinder capacity 3331 cc

Bore & stroke 4 x 94 x 120 mm

Air consumption 2.8 m³/min

Engine cooling indirect watercooling

Fuel consumption (no load - full load) 1-6 l/hour

REMOTE CONTROL FOR WHISPER GENERATOR

40209102 DDC panel: Digital Diesel Control, standard for every Whisper generator
 40209102 Additional 2nd panel: DDC panel/slave version for second start/stop location
 See page 73 for optional displays, controls and pc-link

ACCESSORIES & OPTIONS

41101206 M-SQ 20 230 V / 50 Hz MARINE ungrounded, wet exhaust 41101230 M-SQ 20 230 V / 50 Hz MARINE keelcooling, dry exhaust 40230221 Water inlet kit 25 mm (1") wet exhaust 40230274 Syphon breaker kit 25 mm (1") wet exhaust 40230254 DELTA Exhaust kit 63 mm (21/2") wet exhaust 40230264 DELTA Water-gas separ. kit 63 mm (21/2") wet exhaust 40201894 Boxcooler kit keelcooling, dry exhaust 40201889 Dry exhaust kit 2" keelcooling, dry exhaust

2) peak power 200% 3) Unit can be configured to 120 V-208 V / 50 or 60 Hz, single / three phase 4) at 7 mtrs

standard

DIMENSIONS & WEIGHT

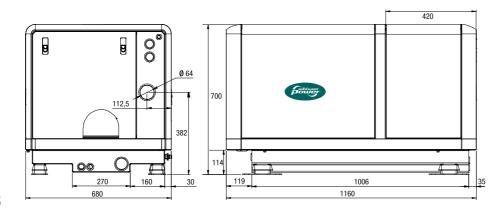
Length: 1160 mm
Width: 680 mm
Height: 700 mm
Dry weight: 454 kg
Dry exhaust pipe: Ø 1.5 inch BSP
Wet exhaust: Ø 51 mm
Location oil refill cap: top

Max. operating angle: 25° in all directions



smart energy solutions

INSTALLATION Drawing M-SQ 16



DIMENSIONS & WEIGHT

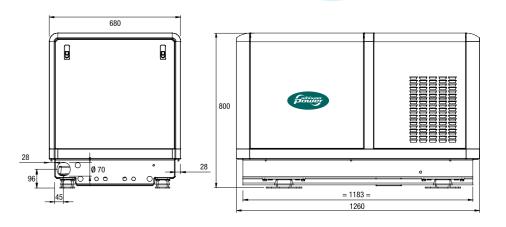
Length: 1260 mm
Width: 680 mm
Height: 800 mm
Dry weight: 580 kg
Dry exhaust pipe: Ø 2 inch BSP
Wet exhaust: Ø 63 mm
Location oil refill cap: top

Max. operating angle: 25° in all directions



smart energy solutions

INSTALLATION DRAWING M-SQ 20



M-SQ 25 **Diesel generator** 1.500 RPM Super Quiet series







DDC control panel 'Digital Diesel Control', supplied as standard with all sets

Art. no.

41101005 M-SQ 25 230 V / 50 Hz MARINE

MAIN SPECIFICATIONS

Nominal power 2) 25 kW at 1.500 RPM Nominal voltage 3) 230 V - 108 A Output frequency 50 Hz Power factor / cos phi Voltage tolerance ± 2% Frequency tolerance (Hz) ± 3% Voltage regulation AVR Starter battery 12 V

alternator 50 A Battery charge current

air-cooled, no brushes, synchronous Alternator

Sound level 4) 58 dBA

SPECIFICATIONS DIESEL ENGINE

S4S Engine model Number of cylinders Cylinder capacity 3331 cc 4 x 94 x 120 mm Bore & stroke Air consumption 2.8 m³/min Engine cooling indirect watercooling 1-8 I/hour Fuel consumption (no load - full load)

REMOTE CONTROL FOR WHISPER GENERATOR

40209102 DDC panel: Digital Diesel Control, standard for every Whisper generator standard 40209102 Additional 2nd panel: DDC panel/slave version for second start/stop location See page 73 for optional displays, controls and pc-link

ACCESSORIES & OPTIONS

41101006	M-SQ 25 230 V / 50 Hz MARINE	ungrounded, wet exhaust
41101030	M-SQ 25 230 V / 50 Hz MARINE	keelcooling, dry exhaust
41101305	M-SQ 25 230 V / 50 Hz MARINE	wet exhaust, 3-phase
41101055	M-SQ 30 120/240 V / 60 Hz MARINE	wet exhaust, dual voltage
41101355	M-SQ 30 120/240 V / 60 Hz MARINE	wet exhaust, 3-phase
40230221	Water inlet kit 25 mm (1")	wet exhaust
40230274	Syphon breaker kit 25 mm (1")	wet exhaust
40230254	DELTA Exhaust kit 63 mm (21/2")	wet exhaust
40230264	DELTA Water-gas separ. kit 63 mm (21/2")	wet exhaust
40201894	Boxcooler kit	keelcooling, dry exhaust
40201889	Dry exhaust kit 2"	keelcooling, dry exhaust

2) peak power 200% 3) Unit can be configured to 120 V-240 V / 50 or 60 Hz, single / three phase 4) at 7 mtrs

DIMENSIONS & WEIGHT INSTALLATION **DRAWING M-SQ 25**

Length: 1260 mm Width: 680 mm Height: 800 mm Dry weight: 580 kg Dry exhaust pipe: Ø 2 inch BSP Ø 63 mm Wet exhaust: top

Location oil refill cap:

25° in all directions Max. operating angle:



smart energy solutions

M-SQ **Generator PTO**

Art. no.

50201399	PTO kit SAE A, 9-tooth	M-SQ 8 / 10 / 12 / 16
50201398	PTO kit SAE B, 13-tooth	M-SQ 8 / 10 / 12 / 16
50201598	PTO kit SAE B. 13-tooth	M-SQ 20 / 25

WHISPERPOWER M-SQ GENERATOR AS POWER SOURCE FOR HYDRAULICS: POWER TAKE OFF

Hydraulics are frequently used on boats, and with good reason: a pump system with pressurised oil supplies a constant and immediately available mechanical force for the bowthruster, stabilisers, auxiliary propeller or sail controls.

A WhisperPower generator (8-25 kVA models) can function as an exellent hydraulic power source in this context. Using Power Take Off, you can easily adapt your diesel engine for an additional task for example to power a hydraulic pump.



TWO TYPES: SAE A AND SAE B

Power Take Off is a stainless steel flange connected to the Whisper engine drive shaft, to whitch the central hydraulic pump is fitted.

Two types are aveilable:

- for hydraulic pumps with 9-tooth SAE A connection
- for hydraulic pumps with 13-tooth SAE B connection

Hydraulic pumps are usually available from the supplier of the relevant hydraulic system. Consult your WhisperPower agent for advice on this issue.

FOR M-SQ SERIES FROM 8 KW

Power Take Off requires more power, especially if your generator needs to power the hydraulic system as well as the rest of your equipment.

It is therefore only available for the M-SQ 8/10/12/16/20 and 25-50 Hz (M-SQ 7 / 9.5 / 11 / 15 / 20 and 30 - 60 Hz) models.

ELECTRICITY, HYDRAULIC PRESSURE OR BOTH

With the optional Hydraulic Boost Function the M-SQ can be set to three different functions:

- generating electric current
- powering the hydraulic system
- a combination of both

Simultaneous use of these functions depends on teh energy required by each: naturally every generator model has a maximum capacity.





smart energy solutions



WHISPERPOWER 11kW HYDRAULIC GENERATOR

41607005 Hydraulic Powerpack 11 kW -

(Designed to operate hydraulic systems without electrical generator)

HxWxL: 640 x 575 x 1060 mm

Marine **Installation kits**







Art. no.

WATER INLET KITS

Water inlet kit consisting of:

Water strainer, hoses, hose clamps, through-hull fitting and seacock

40230201 Water inlet kit 12.5 mm (1/2") for M-SC 3.5 - wet exhaust

40230211 Water inlet kit 20 mm (3/4") 40230221 Water inlet kit 25 mm (1")

SYPHON BREAKER KITS

Syphon breaker kit consisting of:

Syphon breaker, hoses and hose clamps

40230272 Syphon breaker kit 12.5 mm (1/2") for M-SC 3.5 - wet exhaust

40230273 Syphon breaker kit 20 mm (3/4")

40230274 Syphon breaker kit 25 mm (1")

DELTA EXHAUST KITS

DELTA Exhaust kit consisting of:

Exhaust silencer/waterlock with unique rotating connections, through-hull fitting,

hoses and hose clamps

40230251	DELTA Exhaust kit (15/8")	40 mm
40230252	DELTA Exhaust kit (2")	51 mm
40230254	DELTA Exhaust kit (21/2")	63 mm
40230093	DELTA Silencer/waterlock	40 mm
40230094	DELTA Silencer/waterlock	51 mm
40230190	DELTA Silencer/waterlock L 51	16 liter
40230191	DELTA Silencer/waterlock L 63	16 liter
40230192	DELTA Silencer/waterlock L 76	16 liter

DELTA WATER/GAS SEPARATOR KITS

DELTA Water/gas separator kit consisting of:

Water/gas separator with unique rotating connections, through-hull fitting, hoses, hose clamps and seacock

40230261 DELTA Water-gas separator kit (15/8") 40 mm 40230262 DELTA Water-gas separator kit (2") 40230264 DELTA Water-gas separator kit (21/2") 63 mm 40230097 DELTA Water-gas separator 40 mm 40230098 DELTA Water-gas separator 51 mm 40230193 DELTA Water-gas separator L 51 16 liter 40230194 DELTA Water-gas separator L 63 16 liter 40230195 DELTA Water-gas separator L 76 16 liter



Dry exhaust kit

26



smart energy solutions

DRY EXHAUST KIT

an absorption and a resonance muffler including fitting material

40201889 Dry exhaust kit 2" for the M-SQ 25 / 30 keelcooling

Information about starter batteries for Whisper generators: see page 74

Marine **Installation kits**





optional for 3000 RPM models, standard for M/W SQ models



Art. no.

BOXCOOLER KITS

40201303	Boxcooler kit for M-SC 6 and M-SQ 6 / 7
40201873	Boxcooler kit for M-SQ 8 / 9.5 / 10 / 11 / 12 / 15
40201874	Boxcooler kit for M-SQ 16 / 20 - 60 Hz
40201894	Boxcooler kit for M-SQ 25 / 30 and M-SQ 20 - 50 H

FUEL KIT FOR MARINE USE

40230205 Fuel kit for the M-SC and M-SQ generator systems

Fuel kit consisting of: fuel filter/water separator, hose clamps and couplings.



BASE PLATE KITS

40230207	Base plate kit M-SC 3.5 (includes art. no. 40	0230217)
40230209	Base plate kit M-SC 6P / 8P (includes art. no	o. 40230217) only polyester version
40230217	Anti-vibration mounts, up to 280 kg	

Anti-vibration kit consisting of: shock mounts and installation material.

WATERHOSE FOR COOLING

		price p/m
50220057	Rubber flexible coolant hose (1/2")	13 x 21 mm (drum 20 m)
50220011	Rubber flexible coolant hose (3/4")	18 x 26 mm (drum 20 m)
50220012	Rubber flexible coolant hose (1")	25 x 34 mm (drum 20 m)
50220013	Rubber flexible coolant hose (11/4")	32 x 41 mm (drum 20 m)
50220055	Transparant coolant hose with metal spiral	13 x 19 mm (drum 20 m)
50220056	Transparant coolant hose with metal spiral	19 x 26 mm (drum 20 m)
50220050	Transparant coolant hose with metal spiral	25 x 33 mm (drum 20 m)

MARINE FUEL HOSE

	CE ISO 7840 A1 / SAE J 1527 USCG A1	price p/m
50220063	Marine fuel hose for diesel	8 x 16 mm (drum 20 m

EXHAUST HOSE

BATTERY CABLE

50213070 Red

50213071 Black

50213075 Red

50213085 Red

50213086 Black

50213076 Black

CE ISO 13363	price p/m
Exhaust hose (15/8")	40 mm Ø (inner diameter)
Exhaust hose (2")	51 mm Ø (inner diameter)
Exhaust hose (2½")	63 mm Ø (inner diameter)
	Exhaust hose (15/8")

The Whisper Power rubber exhaust hose is a very flexible currugated hose (but smooth inside for low back pressure). This exhaust hose complies with US ABYC - and CE standards for marine exhaust hose (ISO 13363)

price p/m

16 mm² (drum 50 m)

16 mm² (drum 50 m)

25 mm² (drum 25 m)

25 mm² (drum 25 m)

35 mm² (drum 25 m)

35 mm² (drum 25 m)

The Dry Exhaust kit contains two silencers:

40201320 Dry exhaust kit 1" for the M-SC 3.5 / 6 / 10 / 11 and M-SQ 6 / 7 keelcooling

40201875 Dry exhaust kit 11/2" for the M-SQ 8 / 9.5 / 10 / 11 / 12 / 15 / 16 / 20 keelcooling



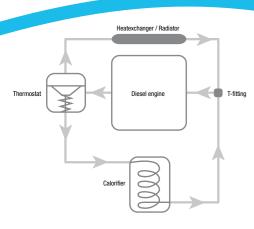
smart energy solutions

Marine installation kits











smart energy solutions

No. Art.

SERVICE KITS FOR MARINE USE

These kits are available for maintenance or to have the essential parts at hand. The A-kits include filters, V-belts and impeller.

Our B-kits are more extensive, including seals and various mechanical parts.

40201260	A-kit	SC-3.5 - 3.000 RPM
40201860	A-kit	M-SC 6 and W-SC 10 - 3.000 RPM
40201861	B-kit	M-SC 6 - 3.000 RPM
40201761	B-kit	M-SC 10 - 3.000 RPM
40201860	A-kit	M-SQ 6 - 1.500 RPM
40201761	B-kit	M-SQ 6 - 1.500 RPM
40201460	A-kit	M-SQ 8 and W-SQ 12 - 1.500 RPM
40201653	B-kit	M-SQ 8 and M-SQ 10 - 1.500 RPM
40201461	B-kit	M-SQ 12 - 1.500 RPM
40201360	A-kit	M-SQ 16 - 1.500 RPM
40201361	B-kit	M-SQ 16 - 1.500 RPM
40201560	A-kit	M-SQ 20 and W-SQ 25 - 1.500 RPM
40201561	B-kit	M-SQ 20 and W-SQ 25 - 1.500 RPN





Spare parts catalogue: Now available in print or on our website

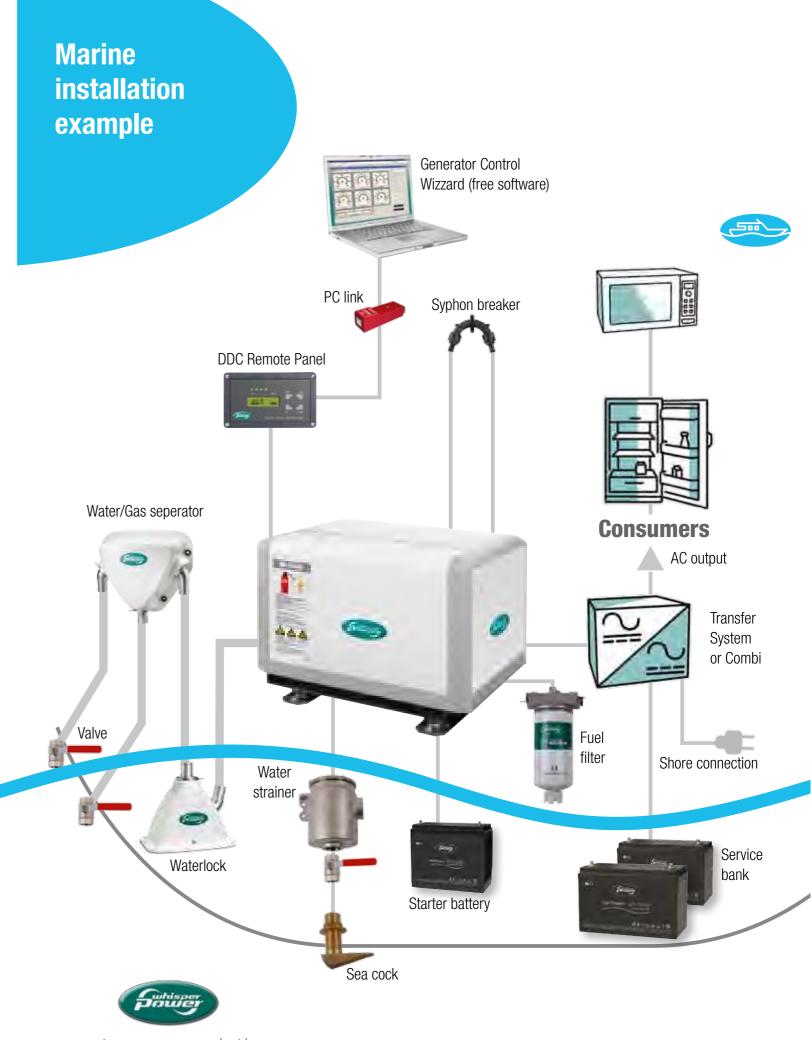
CALORIFIER KIT - HOT WATER FROM THE GENERATOR

It is very simple to use a WhisperPower Generator as a source for hot water. The temperature of the coolant oulet is higher than 90°C. This hot coolant can be used to warm up a calorifier. Whitin 15 minutes you can have 80 liters of hot water (80°C). Installation kits to connect the calorifiers are available:

40245030 Calorifier kit for the M-SC 6 / 8 / 10 and M-SQ 6 40245031 Calorifier kit for the M-SC 8 / 10 / 12

The hot water can also be used for heating.

This priciple is well known as CHP (Combined Heat Power generation). Other models on request



smart energy solutions

8.6 kW Sail Drive

WhisperDrive - electric propulsion for yachts

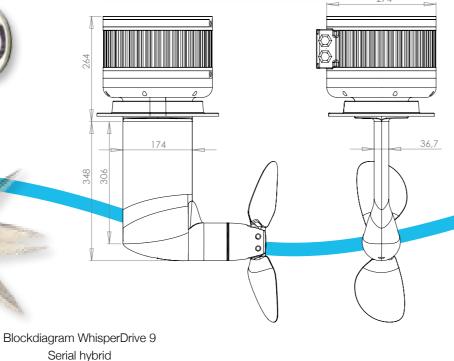
diesel electric system

Battery 48VDC Regulator

- High Efficient Permanent Magnet Electrical Motor
- Saildrive with 1.93: 1 reduction
- High qualitity folding propeller 2 blade
- Operating voltage 48 VDC (GEL, AGM or Li-Ion)
- Motor controller included
- Low maintenance and watertight
- To be combined with GENVERTER power generator & batteries

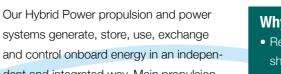


Technical data	Art. Nr. 41501000
Technology	Permanent Magnet Electrical Engine
Nominal Power	8.6 kW
Operating voltage	48 VDC battery voltage
Cooling	Liquid cooled, closed cooling circuit
Type of batteries	open lead acid, GEL, AGM or ION Power
Material applied	Sea water resistant casting material
Propellor	2-blade foldable, bronze
Weight	39 kg
Size tail-length	612 mm
Boat size	up to 40 ft (depending on navigation area)
Speed control	external throttle forward/ neutral/ backwards



— — - WhisperDrive 9 -





bow thrusters, stern thruster, hydraulic systems and power systems work together

in a smart way. The system can load balance peak periods by sharing the supply

and energy from the storage.



Our Genverter 50/100/200 kW variable speed diesel generators are the heart of our new Hybrid Power systems for pleasure yachts and small commercial craft. By bringing power systems into the propulsion equation we create smart control of both energy demands and sources.

Why Buy WhisperPower's Hybrid: • Reduction of components by smart dent and integrated way. Main propulsion, Optimized load balancing system efficiency

- sharing of functionality
- of the diesel engine(s)
- Fuel saving and improved
- Reduction of emissions and audible noise
- Extended periods of silent power without running engines
- Space saving and freedom of engine room configuration
- Lower maintenance costs and extended life span of the engine
- Cleaner running of engines, less soot and black spots on the vessel

In off-peak periods the power sources are in optimal running mode and store unused energy. As a consequence, diesel generators can be downscaled as peak power demand will be supplied by the (Lithium ION) batteries.

On the next 2 pages we explain the system concepts we offer together with an overview of our high power Genverter variable speed generators. More information about the entire systems can be obtained on request.



smart energy solutions



THE POWER OF PARALLEL HYBRID

Parallel Hybrid maintains the mechanical connection between the engine and propeller shaft, with the electric motor acting on the drive shaft in parallel with the engine. You can drive the propeller directly from the engine or from the electric motor, or from both. You can also disconnect the propeller for a stand alone generator function. The engine is disconnected during regeneration.

THE MODULES

Hy-Gen power generators

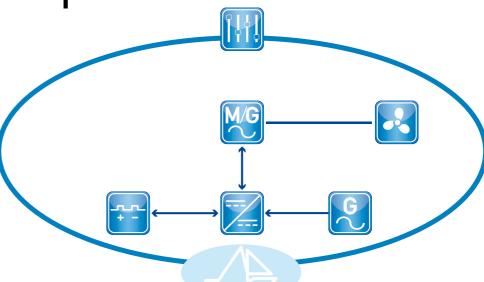
Variable speed generators based on intelligent, permanent magnet alternator technology, utilising ultra-compact diesel engines and fitted in a sound shield. The power packs feed a high DC power bus, connected to the propulsion systems and the DC-AC power conversion system for the hotel load.

Hy-Store power storage

Deep cycle, long-life Lithium-ION battery provides emissionfree power for propulsion and/or power generation, without operating the auxiliary generators (Hy-Gen) or using the engines. Capacity, voltage and mechanical configuration vary with each system.

The power of innovative technologies

Two key Hybrid power concepts



THE POWER OF SERIAL HYBRID

In a Serial Hybrid system the conventional diesel engine is replaced by an electrical motor. A battery bank is connected to the common electric power bus, which is connected to the motor. The electrical energy is either provided by variable speed power generators or by the battery bank. With large batteries you can have long periods of electric propulsion (and/or driving electrical appliances) without resorting to the generator.

Hy-Charge battery charging

Sophisticated system for recharging the Lithium-ION battery bank from the Hy-Gen power packs or shore power. The battery can also be recharged during sailing by the shaft generator. In all cases the battery bank can be recharged and discharged over very short periods without harming its functionality or life-span.

Hy-Invert AC power supply

The highly efficient DC to AC inverters smoothly convert power from the various DC sources into a sine wave single and 3-phase 230/400 V AC / 50 Hz (or 60 Hz). With power ratings of 30 kVA, 60 kVA or 90 kVA, there is sufficient power tooperate all the domestic appliances including airco.

Hv-Control

All system components are connected to the overall power management system, which controls and monitors the entire system. This advanced automation system is configured according the yacht's requirements and fitted with a manual override to ensure redundancy.

Hy-Grid distribution system

The DC power distribution system that supplies electric power on demand from the power sources to the power consumers. An isolated and laminated copper busbar rail system with various switches, built into modular cabinets.

Hy-Prop propulsion

Propulsion is taken care of by one or more high-efficiency permanent magnet electrical motors, driving the propeller shaft through a gearbox. This electric drive is powered by either the Hy-Store or Hy-Gen module. Bow and sternthrusters are operated in a similar way.





smart energy solutions

M-GV 50 Genverter Hybrid variable speed

High DC generator





Art. no.

41006005 M-GV 50 Genverter

VARIABLE SPEED HYBRID GENERATORS FOR E-PROPULSION AND POWER GENERATION

MAIN SPECIFICATIONS (PRELIMINARY)

Nominal Power 50 kW at 3000 RPM 33 kW at 1500 RPM

Rated Output voltage up to 750 VDC

Product technology variable speed, light weight high speed

diesel generator with water cooled compact 3-phase permanet magnet

flywheel integrated alternator

1250-2400 RPM RPM window

Sound level 58 dBA at 1500 RPM at 7 mrts

SPECIFICATIONS DIESEL ENGINE

Compression ratio

Engine model M0144M38

Engine technology 4-stroke, turbo charged, intercooled,

> direct-injection, fresh water cooling, mono block, high speed combustion

diesel engine

Output at Crankshaft 106 kW (144 HP) at 3800 rpm

Number of cylinders 4 in line

Injection system two stage unit injectors,

mechanically driven but electronically

controlled with injection pressures

up to 2000 bar Displacement 3200 cm³ (195 cid) Bore 85 mm (3.35') Stroke 94 mm (3.7')

Max. torque 255 Nm at 2500 RPM

Fuel consumtion 220 G/kWh

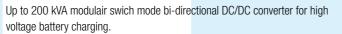
EPA Tier II, RCD/2003/44 Exhaust emissions Ø Sea water inlet, outlet 25 mm (1"), 89 mm (3¹/₂") Electrical system 12 VDC system plug in solution;

17,0

14 V / 80 A Alternator;

2 pole installation as standard; engine diagnostic as standard

ACCESSORIES



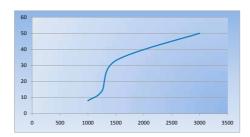
Up to 200 kVA modulair swich mode bi-directional DC/AC inverter for hotel load and stable 220/400 VAC 50/60 Hz.

Power management control centre HY-Control, multipurpose display and load management control functions.

Up to 80 kWh of high voltage Lithium ION battery-pack for silent mode,

E-propulsion and hybrid functionality.

50 kW **RPM** kW 8 1000 14 1250 33 1500 50 3000



RPM versus power

GENERATOR BACK-END SPECIFICATIONS

Model PM Synchronous Permanent Magnet,

Maintenance free, water cooled

alternator

Rated Power 50 kW at 3000 RPM Rated output Voltage max 750 VDC Number of phase and frequency 3 up to 400 Hz

> 92 % Efficiency

Integrated in fresh water circuit of Generator cooling motor, 6 ltr/min flow rate at max 75°C

Level of protection IP65, shielded cables

Bearing concept Double bearing concept, intergated

on board (dis)-assembly functionality

INSTALLATION SPECIFICATIONS

Dry Weight 390 kg

incl. sound shield, excl. converter

Dimension Soundshield 1200 x 860 x 860 mm

Sound shield shock mounts 4 units

Max. operation angle 25° in all directions

HYBRID CONVERTER SPECIFICATIONS

Uni directional water cooled Topology

AC to DC converter

Input voltage 3 phase PM, up to 400 Hz

Efficiency range 90 - 96 %

750 VDC to 500 VDC Rated output voltage Nominal Power 50 kW at 750 VDC

33 kW at 500 VDC

USER INTERFACE SPECIFICATIONS

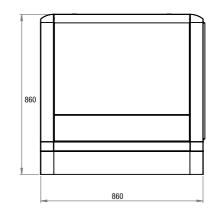
WHCC - Whisper Hybrid Control Centre. Engine interface, multipurpose communication protocol based on SAEJ1939 Can 2.0 databus.

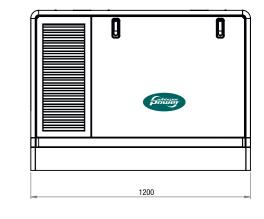
DIMENSIONS & WEIGHT (preliminary)

Length: 1200 mm Width: 860 mm Height: 860 mm

Dry weight: 390 kg

INSTALLATION **DRAWING M-GV 50**






35



Power electronics

34

smart energy solutions





M-GV 100 Genverter Hybrid variable speed





Art. no.

41007005 M-GV 100 Genverter

VARIABLE SPEED HYBRID GENERATORS FOR E-PROPULSION AND POWER GENERATION

MAIN SPECIFICATIONS (PRELIMINARY)

Nominal Power 100 kW at 2400 RPM 40 kW at 1500 RPM

Rated Output voltage up to 750 VDC

variable speed, light weight high speed diesel generator with water cooled compact 3-phase permanet magnet

flywheel intgerated alternator

RPM window 1250-3000 RPM

Sound level 58 dBA at 1500 RPM at 7 mrts

SPECIFICATIONS DIESEL ENGINE

Product technology

Engine model M0156K25

Engine technology 4-stroke, turbo charged, intercooled,

direct-injection, fresh water cooling, mono block, high speed combustion

diesel engine

Output at Crankshaft 110 kW (150 HP) at 2500 RPM

Number of cylinders 6 in line

Injection system two stage unit injectors, mechanically

driven but electronically controlled with

injection pressures up to 2000 bar

 Displacement
 3200 cm³ (195 cid)

 Bore
 85 mm (3.35")

 Stroke
 94 mm (3.7")

Compression ratio 17,0

Max. torque 450 Nm at 1550 RPM

Fuel consumtion 220 G/kWh

Exhaust emissions EPA Tier II, Tier III ready, RCD/2003/44 Ø Sea water inlet, outlet 25 mm (1"), 89 mm (3.5")
Electrical system 12 VDC system plug in solution;

12 VDC system plug in solution; 14 V / 80 A Alternator;

2 pole installation as standard; engine diagnostic as standard

ACCESSORIES

Up to 200 kVA modulair swich mode bi-directional DC/DC converter for high voltage battery charging.

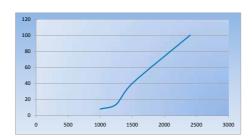
Up to 200 kVA modulair swich mode bi-directional DC/AC inverter for hotel load and stable 220/400 VAC 50/60 Hz.

Power management control centre HY-Control, multipurpose display and load management control functions.

Up to 80 kWh of high voltage Lithium ION battery-pack for silent mode,

E-propulsion and hybrid functionality.

100 kW RPM kW 1000 8 1250 14 1500 40 2400 100



RPM versus power

GENERATOR BACK-END SPECIFICATIONS

Number of phase and frequency

Model PM Synchronous Permanent Magnet,

Maintenance free, water cooled

alternator

3 up to 400 Hz

Rated Power 100 kW at 2400 RPM Rated output Voltage max 750 VDC

Efficiency > 92%

Generator cooling Integrated in fresh water circuit of motor. 6 ltr/min flow rate at max 75°C

Level of protection IP65, shielded cables

Bearing concept Double bearing concept, intergated

on board (dis)-assembly functionality

INSTALLATION SPECIFICATIONS

Dry Weight 480 kg

incl. sound shield, excl. converter

Dimension Soundshield 1260 x 860 x 860 mm

Sound shield shock mounts 4 units

Max. operation angle 25° in all directions

HYBRID CONVERTER SPECIFICATIONS

Topology Uni directional water cooled

AC to DC converter

Input voltage 3 phase PM, up to 400 Hz

Efficiency range 90 - 96%

Rated output voltage 750 VDC to 500 VDC

Nominal Power 100 kW at 750 VDC

60 kW at 500 VDC

USER INTERFACE SPECIFICATIONS

WHCC - Whisper Hybrid Control Centre. Engine interface, multipurpose communication protocol based on SAEJ1939 Can 2.0 databus

DIMENSIONS & WEIGHT (preliminary)

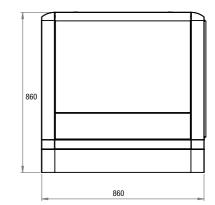
 Length:
 1260 mm

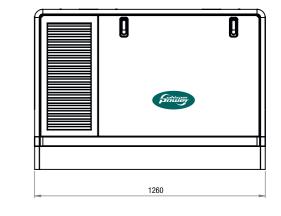
 Width:
 860 mm

 Height:
 860 mm

Dry weight: 480 kg

INSTALLATION DRAWING M-GV 100









smart energy solutions

36

smart energy solutions

Power electronics

M-GV 200 Genverter Hybrid variable spe

Hybrid variable speed High DC generator





Art. no.

41008005 M-GV 200 Genverter

VARIABLE SPEED HYBRID GENERATORS FOR E-PROPULSION AND POWER GENERATION

MAIN SPECIFICATIONS (PRELIMINARY)

Nominal Power 200 kW at 4500 RPM 40 kW at 1500 RPM

Rated Output voltage up to 750 VDC Product technology variable speed,

variable speed, light weight high speed diesel generator with water cooled compact 3-phase permanet magnet flywheel integrated alternator

1250-4500 RPM

Sound level 58 dBA at 1500 RPM at 7 mrts

SPECIFICATIONS DIESEL ENGINE

RPM window

Engine model M0306H43WJ

Engine technology 4-stroke, turbo charged, intercooled,

direct-injection, fresh water cooling, mono block, high speed combustion

diesel engine

Output at Crankshaft 215 kW (295 HP) at 4300 RPM

Number of cylinders 6 in line

Injection system two stage unit injectors, mechanically

driven but electronically controlled with

injection pressures up to 2000 bar

 Displacement
 3200 cm³ (195 cid)

 Bore
 85 mm (3.35')

 Stroke
 94 mm (3.7')

Compression ratio 17,0
Max. torque 540 Nm at 3800 RPM

Fuel consumtion 215 G/kWh

 $\begin{array}{lll} \hbox{Exhaust emissions} & \hbox{EPA Tier II, RCD/2003/44} \\ \hbox{\emptyset Sea water inlet, outlet} & \hbox{25 mm (1"), 89 mm (3.5")} \\ \hbox{Electrical system} & \hbox{12 V system plug in solution;} \\ \end{array}$

14 V / 80 A Alternator; 2 pole installation as standard; engine diagnostic as standard



Source

smart energy solutions

ACCESSORIES

Up to 200 kVA modulair swich mode bi-directional DC/DC converter for high voltage battery charging.

Up to 200 kVA modulair swich mode $\,$ bi-directional DC/AC inverter for hotel load and stable 220/400 VAC 50/60 Hz.

Power management control centre HY-Control, multipurpose display and load management control functions.

Up to 80 kWh of high voltage Lithium ION battery-pack for silent mode,

E-propulsion and hybrid functionality.

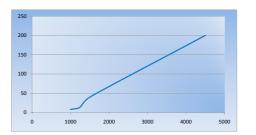
200 kW RPM kW 1000 8 1250 14

1500

4500

40

200



RPM versus power

GENERATOR BACK-END SPECIFICATIONS

Model PM Synchronous Permanent Magnet,

Maintenance free, water cooled

alternator

Rated Power 200 kW at 4500 RPM Rated output Voltage max 750 VDC Number of phase and fregency 3 up to 400 Hz

Efficiency > 92 %

Generator cooling Integrwated in fresh water circuit of motor. 6 ltr/min flow rate at max 75°C

Level of protection IP65, shielded cables

Bearing concept, intergated

on board (dis)-assembly functionality

INSTALLATION SPECIFICATIONS

Dry Weight 480 kg

incl. sound shield, excl. converter

Dimension Soundshield 1400 x 860 x 860 mm

Sound shield shock mounts 4 units

Max. operation angle 25° in all directions

HYBRID CONVERTER SPECIFICATIONS

Topology Uni directional water cooled

AC to DC converter

Input voltage 3 phase PM, up to 400 Hz

Efficiency range 90 - 96 %

Rated output voltage 750 VDC to 500 VDC

Nominal Power 200 kW at 750 VDC

120 kW at 500 VDC

USER INTERFACE SPECIFICATIONS

WHCC - Whisper Hybrid Control Centre. Engine interface, multipurpose communication protocol based on SAEJ1939 Can 2.0 databus

DIMENSIONS & WEIGHT (preliminary)

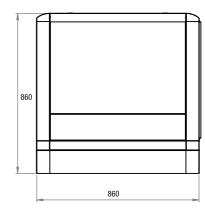
Length: 1400 mm Width: 860 mm Height: 860 mm

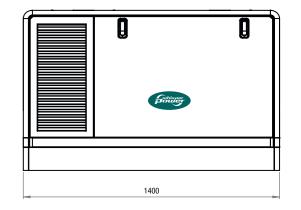
Dry weight: 480 kg



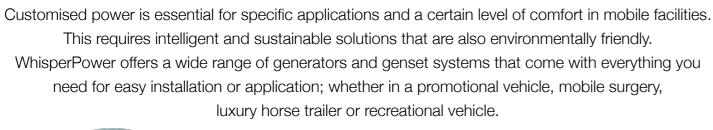
smart energy solutions

INSTALLATION DRAWING M-GV 200















W-BD 3.5/5 **Belt Power** 230 VAC generator system



Belt Power 5.0 - Power / Inverterbox & Alternator



Remote panel for Belt Power with various settings

Art. no.

41301000 W-BD 3.5 ¹)

41302000	W-BD 5 1)		
SPECIFIC ATIONS		W-BD 3.5	W-BD 5
	Power (continuous)	3500 W	5000 W
	Max current (continuously)	16 A	27 A
	Max. inrush current (320 ms)	32 A	40 A

Frequency **POWER / INVERTER BOX**

Voltage

Net weight	9.6 kg
Dimensions (h x w x d)	376 x 323 x 127 mm (app.
Efficiency	95 %

230 V

50 Hz

230 V

50 Hz

GENERATOR

Net weight	6.9 kg
Dimensions (h x w x d)	159 x 178 x 190 mm
Voltage	200-340 V 3 phase
Field voltage	14.4 V

REMOTE CONTROL PANEL

41301030	Dimensions (h x w x d)	116 x 79 x 19 mm

ACCESSORIES

41301020	Shielded power supply cable*	5 m
41301021	Shielded power supply cable*	8 m
41301022	Shielded power supply cable*	10 m
	Shieldedl cable	per metre
41301025	Cable remote control panel	5 m
41301026	Cable remote control panel	10 m
50209133	Cable remote control panel	15 m

STANDARD SUPPLY

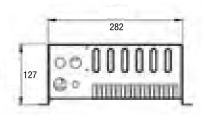
Generator + Inverter Box + Special cable* + installation materials + Manuals

OPTIONAL

Remote Control Panel** + cable

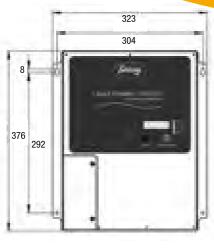
1) Also suitable for Marine applications

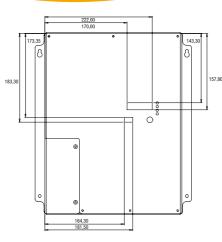
INSTALLATION DRAWING W-BD GENERATOR





smart energy solutions

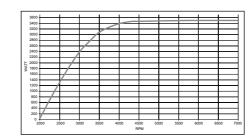




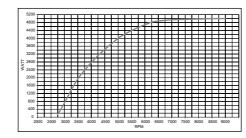
W-BD 3.5/5 **Belt Power**

230 VAC generator system





Speed/power diagram W-BD 3.5 (3.5 kW)



Speed/power diagram W-BD 5 (5 kW)

Art. no.

STANDARD PULLEYS AND PULLEYS TO CLIENT SPECIFICATION

Depending on the vehicle model, mounting brackets to mount the generator on the engine could be available or can be specially designed

41301050	Pulley poly 6 groove	Ø 60 mm (recommended)
	Pulley poly 6 groove	Ø 50 mm
41301052	Pulley double V groove 12.7 mm	Ø 70 mm
41301053	Pulley double V groove 10 mm	Ø 60 mm

SAFETY ALARMS

Short circuit, overload, over temperature, low/high rpm, low/high voltage

DETERMINE THE PULLEY DIAMETER DESIGN

The graphs show the available AC power corresponding to the generator speed. The speed of 2 pulleys relate to each other proportional to the diameter of

First one need to know the engine speed = crankshaft speed when idling and at full speed. When the drive pulley is not on the crankshaft the rpm of

the pulley drive shaft must be determined. The pulleys should be selected in such a way that at low speed the generator can bring the power required.

However the max. speed must not exceed 15000 RPM.

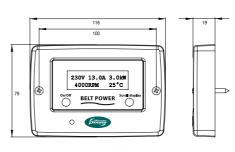
ATTENTION!



The W-BD5 model needs 6500 RPM to generate 5 kW. Compared with the W-BD 3.5 the 5 kW model will also need more RPM (3200) to generate 1 kW. Refer to the graph.

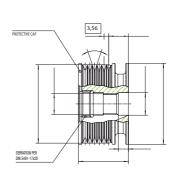


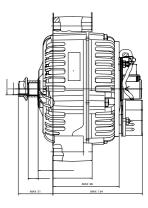
INSTALLATION DRAWING REMOTE CONTROL PANEL

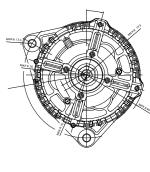




smart energy solutions







^{*} When ordering always order the selected special cabl<mark>e between Inverter Box and Generator as well! Leng</mark>th to be selected. **All control and monitoring functions are available from both the Inverter Box and the Remote Control Panel.

W-GV 4 Basic Genverter

Variable speed generator





W-GV 4 Basic, service side



DDC control panel 'Digital Diesel Control', supplied as standard with all sets

Art. no.

41002000 W-GV 4 Basic

AC SYSTEM SPECIFICATIONS

System output continuous 3.8 kW at max rpm 36 A Max output power Output voltage / frequency 230 V / 50 Hz 1) Harmonic distortion < 5% Parallel operation max. 2 units

ALTERNATOR SPECIFICATIONS

Permanent Magnet Alternator (PM) Type RPM range 2400-3600 rpm

Efficiency

ENGINE SPECIFICATIONS

INSTALLATION

DRAWING W-GV 4 BASIC

Engine WhisperPower Cylinder

Capacity 300 cc

oil-cooled / internal radiator Engine cooling

0.8 - 1.5 l/hr Fuel consumption (no load - full load) Starting electrical

Starter battery 12 V / 55 Ah (optional)

REMOTE CONTROL FOR GENVERTER BASIC

40209102 DDC panel: Digital Diesel Control, standard for every Whisper generator 40209102 Additional 2nd panel: DDC panel/slave version for second start/stop location

See page 73 for optional displays, controls and pc-link

ACCESSORIES FOR W-GV 4 BASIC, W-GV 4DC AND W-GV 7i

40201325 Kit (1") dry exhaust 40230205 Fuel Kit

> 1) 120 V / 60 Hz optional Available late 2011

standard

W-GV 4DC **Genverter** DC generator



DC Generator / Battery charger





DDC control panel 'Digital Diesel Control', supplied as standard with all sets

Art. no.

41003000 W-GV 4DC available from Q4-2011

DC SYSTEM SPECIFICATIONS

90 - 260 VAC Input voltage (grid) Input frequency (grid) 47 - 63 Hz 24 VDC or 48 VDC Battery voltage, nominal

150 A (adjustable) or 75 A / 48 VDC Battery charging current Charge characteristic 3-step, IUoUo, temp. compensated

ALTERNATOR SPECIFICATIONS

Type Permanent Magnet Alternator (PM)

Continuous rated power 3000 rpm Efficiency

RPM variable speed or fixed

ENGINE SPECIFICATIONS

WhisperPower Engine Cylinder 300 cc Capacity Engine cooling radiator cooled 0.8 - 1.5 l/hr Fuel consumption (no load - full load)

Starting electrical 12 V / 55 Ah (optional) Starter battery

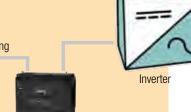
included 12 V Batterycharger

REMOTE CONTROL FOR GENVERTER 4DC GENERATOR

40209102 DDC panel: Digital Diesel Control, standard for every Whisper generator

FOR ACCESSORIES SEE W-GV 4 BASIC (PAGE 44)





Battery

standard

DIMENSIONS & WEIGHT

Length: 630 mm Width: 480 mm Height: 520 mm

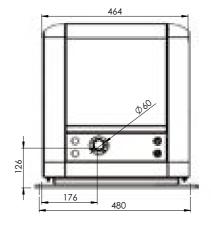
80 kg Dry weight: Dry exhaust pipe: Ø 1 inch BSP

thread

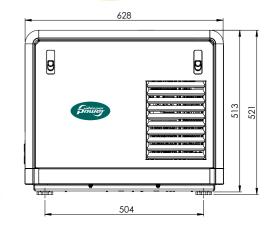


smart energy solutions

INSTALLATION **DRAWING W-GV 4DC**



Landpower



DIMENSIONS & WEIGHT

Length: 630 mm Width: 480 mm Height: 520 mm

92 kg Dry weight: Ø 1 inch BSP Dry exhaust pipe:

thread



smart energy solutions



W-GV 7i Genverter Hybrid generator variable speed







Genverter W-GV 7i Monitoring & Control panel: Generator Control (DDC), Extended Inverter / Charger Control + Ah Counting.

Art. no.

41004200 W-GV 7i 230 V / 3.8 kVA + 2.0 kVA 12 VDC Combi, dry exhaust 41004400 W-GV 7i 230 V / 3.8 kVA + 3.5 kVA 24 VDC Combi, dry exhaust 41004800 W-GV 7i 230 V / 3.8 kVA + 3.5 kVA 48 VDC Combi, dry exhaust

Variable speed 2400-3400 rpm

Combined system output 7 kW / 24/48 VDC, 5.8 kW / 12 V models

Generator power (running engine) 3.8 kW

Silent power (inverter mode) 2.0 kVA / 12 V, 3.5 kVA 24/48 VDC

INVERTER / GENERATOR SPECIFICATIONS

Peak output AC 60.0 A Nominal voltage AC 230 Vac Nominal current AC (combined) 30.0 A 50.0 Hz Nominal frequency AC Thd nominal operation AC <5% Leading or lagging power factor 0.1 - 1Not possible Parallel use (multiple systems) Capacity (starter) battery (AGM) 12 V 55 Ah

Starter battery charge current 10 A maintenance charger

BATTERY CHARGER SPECIFICATIONS

Charge current 12V model 100A, 24V model 90A, 48V model 50A

Charge characteristic 3-step, IUoUo
AC Shorepower 190 - 260 Vac

Temperature sensor

MECHANICAL SPECIFICATIONS

Cooling radiator cooled Max. Operation angle (in all directions) 25°

Temperature range operational -20°C to 60°C

Relative humidity, none condensing

Remote control Genverter 7i Control

DIESEL ENGINE

Engine model Whisper WP1

Number of cylinders 1
Cylinder capacity 300 cc

Air consumption

O.42 m³/min @3000rpm

Engine cooling radiator cooled

Engine cooling radiator cooled Fuel consumption (no load-full load) 0.8-1.5 ltrs/hrs

FOR ACCESSORIES SEE W-GV 4 BASIC (PAGE 44)

1) Delivered with separate Combi inverter / charger cabinet HxWxD 500 x 316 x 360 mm Weight appr. 20 Kg.

DIMENSIONS & WEIGHT

Generato	r	Combi - enclo	
Length:	630 mm	500 mm	
Width:	480 mm	360 mm	
Height:	520 mm	300 mm	

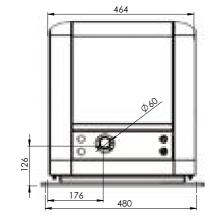
Dry weight: 92 kg 25 kg


Dry exhaust pipe: \emptyset 1 inch BSP inner thread



smart energy solutions


INSTALLATION DRAWING W-GV 7i





a close look inside Genverter GV 4DC





1 cylinder WhisperPower diesel engine. As a result of a smart liquid cooling concept reduction of noise level. External oil cooler/radiator with fan supplied as a kit, marine versions are fitted with an oil cooler/heat exchanger for indirect cooling.

Intellligent power management system controls the engine speed: at high power demand higher rotations per minute, at low demand lower rotation speed.

with 3-stage charge characteristic, includes temperature sensor, to charge all kinds of batteries (AGM/GEL/open lead-acid etc.) during a: diesel generator mode or b: when land power is available (90-260 VAC or 47-63 VAC).

W-SC 3 Diesel generator 3.000 RPM Super Compact series







DDC control panel 'Digital Diesel Control', supplied as standard with all sets

Art. no.

40900520 W-SC 3 230 V / 50 Hz

MAIN SPECIFICATIONS

Nominal power 2) 230 V - 11 A Nominal voltage 3) 50 Hz Output frequency Power factor / cos phi ± 7% Voltage tolerance Frequency tolerance (Hz) ± 5% Voltage regulation capacitor 12 V (Optional) Starter battery auxiliary winding 4 A Battery charge current

Alternator water-cooled, no brushes, synchronous

2.5 kW at 3.000 RPM

Sound level 4) 58 dBA

SPECIFICATIONS DIESEL ENGINE

0060 Engine model Number of cylinders Cylinder capacity 276 cc 72 x 68 mm Bore & stroke 0.38 m³/min Air consumption Engine cooling oil-cooled Fuel consumption (no load - full load) 0.7-1.2 I/hour

REMOTE CONTROL FOR WHISPER GENERATOR

40209102 DDC panel: Digital Diesel Control, standard for every Whisper generator standard 40209102 Additional 2nd panel: DDC panel/slave version for second start/stop location See page 73 for optional displays, controls and pc-link

ACCESSORIES & OPTIONS

40201321 Radiator cooling kit engine/alternator

40201320 Dry exhaust kit 1" See page 61 40230205 Fuel kit See page 27

2) peak power 200% 3) 120 V / 50 or 60 Hz available as well 4) at 7 mtrs

DIMENSIONS & WEIGHT

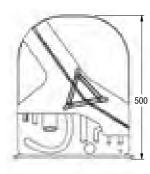
Length: 505 mm Width: 400 mm Height: 500 mm 97 kg Dry weight: Dry exhaust pipe: Ø 1 inch BSP

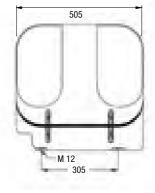
top & side Location oil refill cap: 25° in all directions Max. operating angle:

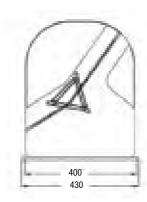


smart energy solutions

INSTALLATION **DRAWING W-SC 3**







W-SC 6 Diesel generator 3.000 RPM **Super Compact series**







DDC control panel 'Digital Diesel Control', supplied as standard with all sets



sound shield

MAIN SPECIFICATIONS

41102020 W-SC 6 230 V / 50 Hz ¹)

Nominal voltage 3)

Voltage regulation

Art. no.

5 kW at 3,000 RPM Nominal power 2)

> Output frequency 50 Hz Power factor / cos phi ± 5% Voltage tolerance 4) Frequency tolerance (Hz) 4) ±1%

12 V (Optional) Starter battery Battery charge current alternator 40 A

Alternator water-cooled, no brushes, synchronous

230 V - 22 A

capacitor

Sound level 5) 56 dBA

SPECIFICATIONS DIESEL ENGINE

L2E Engine model Number of cylinders Cylinder capacity 635 cc 2 x 76 x 70 mm Bore & stroke 0.95 m³/min Air consumption Engine cooling water-cooled Fuel consumption (no load - full load) 1-2.5 I/hour

REMOTE CONTROL FOR WHISPER GENERATOR

40209102 DDC panel: Digital Diesel Control, standard for every Whisper generator 40209102 Additional 2nd panel: DDC panel/slave version for second start/stop location

See page 73 for optional displays, controls and pc-link

ACCESSORIES & OPTIONS

40230626 TOP-COOL radiator See page 60 40201879 Radiator cooling kit engine See page 59 40201878 Radiator cooling kit alternator See page 59 40201882 Fan control kit 40230610 WATERHUSH exhaust system See page 61 40201320 Dry exhaust kit 1" See page 61

> 1) Polyester version optional 2) peak power 200% 3) 120 V / 50 or 60 Hz available as well 4) controlled by electronic governor 5) at 7 mtrs

See page 27

standard

DIMENSIONS & WEIGHT

Length: 690 mm Width: 525 mm Height: 580 mm 184 kg Dry weight: Dry exhaust pipe: Ø 1 inch BSP

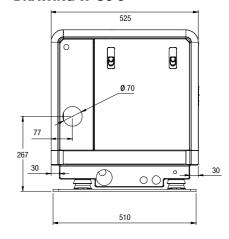
Location oil refill cap: top & side 25° in all directions Max. operating angle:

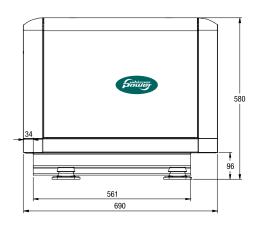


smart energy solutions

INSTALLATION **DRAWING W-SC 6**

40230205 Fuel kit





W-SC 10 **Diesel generator** 3.000 RPM Super Compact series







DDC control panel 'Digital Diesel Control', supplied as standard with all sets



DIMENSIONS & WEIGHT

805 mm

525 mm

580 mm

215 kg

top & side

Ø 1.5 inch BSP

25° in all directions

Length:

Width:

Height:

Dry weight: Dry exhaust pipe:

Location oil refill cap:

Max. operating angle:

Art. no.

41104020 W-SC 10 230 V / 50 Hz

MAIN SPECIFICATIONS

9 kW at 3,000 RPM Nominal power 2) 230 V - 39 A Nominal voltage 3) 50 Hz Output frequency Power factor / cos phi ± 5% Voltage tolerance 4) Frequency tolerance (Hz) 4) ± 1% Voltage regulation capacitor 12 V (Optional) Starter battery alternator 40 A Battery charge current

Alternator water-cooled, no brushes, synchronous

Sound level 5) 59 dBA

SPECIFICATIONS DIESEL ENGINE

L3E Engine model 3 Number of cylinders Cylinder capacity 952 cc Bore & stroke 3 x 76 x 70 mm 1.43 m³/min Air consumption Engine cooling water-cooled Fuel consumption (no load - full load) 1-4 I/hour

REMOTE CONTROL FOR WHISPER GENERATOR

40209102 DDC panel: Digital Diesel Control, standard for every Whisper generator 40209102 Additional 2nd panel: DDC panel/slave version for second start/stop location See page 73 for optional displays, controls and pc-link

ACCESSORIES & OPTIONS

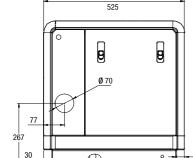
40230627	TOP-COOL radiator	See page 60
40201864	Radiator cooling kit engine	See page 59
40201878	Radiator cooling kit alternator	See page 59
40201882	Fan control kit	
40230610	WATERHUSH exhaust system	See page 61
40201375	Dry exhaust kit 11/2"	See page 61
40230205	Fuel kit	See page 27

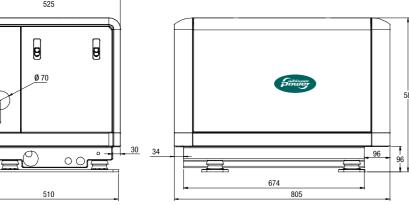
2) peak power 200% 3) 120 V / 50 or 60 Hz available as well 4) controlled by electronic governor 5) at 7 mtrs

standard

40230627	TOP-COOL radiator	See page 60
40201864	Radiator cooling kit engine	See page 59
40201878	Radiator cooling kit alternator	See page 59
40201882	Fan control kit	
40230610	WATERHUSH exhaust system	See page 61
40201375	Dry exhaust kit 11/2"	See page 61
40230205	Fuel kit	See page 27

INSTALLATION **DRAWING W-SC 10**





W-SC 15 **Diesel generator** 3.000 RPM Super Compact series







DDC control panel 'Digital Diesel Control', supplied as standard with all sets

Art. no.

41306020 W-SC 15 230 V / 50 Hz availeble from Q2-2012

MAIN SPECIFICATIONS

Nominal power 2)

230 V - 65 A Nominal voltage 3) 50 Hz Output frequency Power factor / cos phi ± 2% Voltage tolerance 4) Frequency tolerance (Hz) 4) ± 1% Voltage regulation capacitor 12 V (Optional) Starter battery alternator 50 A Battery charge current

Alternator air-cooled, no brushes, synchronous

15 kW at 3,000 RPM

Sound level 5) 61 dBA

SPECIFICATIONS DIESEL ENGINE

S3L2 Engine model Number of cylinders 3 Cylinder capacity 1318 cc Bore & stroke 3 x 78 x 92 mm 2.2 m³/min Air consumption Engine cooling water-cooled Fuel consumption (no load - full load) 1-5 l/hour

REMOTE CONTROL FOR WHISPER GENERATOR

40209102 DDC panel: Digital Diesel Control, standard for every Whisper generator 40209102 Additional 2nd panel: DDC panel/slave version for second start/stop location See page 73 for optional displays, controls and pc-link

ACCESSORIES & OPTIONS

3-phase 3 x 230/400 VAC output Optional Power take off for hydraulics (p.t.o.) Optional 40230631 TOP-COOL radiator See page 60 40201877 Radiator cooling kit engine See page 59 40201882 Fan control kit 40230610 WATERHUSH exhaust system See page 61 40201875 Dry exhaust kit 11/2" See page 61 40230205 Fuel kit See page 27

2) peak power 200% 3) 120 V / 50 or 60 Hz available as well 4) controlled by electronic governor 5) at 7 mtrs

DIMENSIONS & WEIGHT

Length: 950 mm Width: 575 mm Height: 640 mm 334 kg Dry weight: Dry exhaust pipe: Ø 1.5 inch BSP

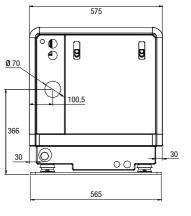
Max. operating angle:


Location oil refill cap: top & side

25° in all directions

smart energy solutions

INSTALLATION **DRAWING W-SC 15**





standard

51

smart energy solutions

W-SC 20 Diesel generator 3.000 RPM Super Compact series







DDC control panel 'Digital Diesel Control', supplied as standard with all sets

Art. no.

41307020 W-SC 20 230 V / 50 Hz available from Q2-2012

MAIN SPECIFICATIONS

Nominal power 2)

Nominal voltage 3)

Output frequency 3)

Power factor / cos phi

Voltage tolerance 4)

Frequency tolerance (Hz) 4)

Voltage regulation

Starter better:

Starter battery 12 V (Optional)
Battery charge current alternator 50 A

Alternator air-cooled, no brushes, synchronous

Sound level 5) 62 dBA

SPECIFICATIONS DIESEL ENGINE

Engine model

Number of cylinders

Cylinder capacity

Bore & stroke

Air consumption

Engine cooling

Fuel consumption (no load - full load)

S4L2

4

4

78 x 92 mm

3 m³/min

water-cooled

1-6 l/hour

REMOTE CONTROL FOR WHISPER GENERATOR

40209102 DDC panel: Digital Diesel Control, standard for every Whisper generator
40209102 Additional 2nd panel: DDC panel/slave version for second start/stop location
See page 73 for optional displays, controls and pc-link

ACCESSORIES & OPTIONS

3-phase 3 x 230/400 VAC output Optional
Power take off for hydraulics (p.t.o.) Optional
40230632 TOP-C00L radiator See page 60
40201877 Radiator cooling kit engine See page 59
40201882 Fan control kit
40230611 WATERHUSH exhaust system See page 61
40201875 Dry exhaust kit 11/2" See page 61

2) peak power 200% 3) 120 V / 50 or 60 Hz available as well 4) controlled by electronic governor 5) at 7 mtrs

See page 27

W-SQ 6 Diesel generator 1.500 RPM Super Quiet series







standard

DDC control panel 'Digital Diesel Control', supplied as standard with all sets

Art. no.

41105020 W-SQ 6 230 V / 50 Hz

MAIN SPECIFICATIONS

Nominal power 2)

Nominal voltage 3)

Output frequency 3)

Power factor / cos phi

Voltage tolerance 4)

Frequency tolerance (Hz) 4)

Voltage regulation

Starter battery

5 kW at 1.500 RPM
230 V - 22 A

50 Hz

5 kW at 1.500 RPM

250 Hz

5 kW at 1.500 RPM

4 by

5 kW at 1.500 RPM

250 Hz

5 kW at 1.500 RPM

4 by

5 kW at 1.500 RPM

250 Hz

5 kW at 1.500 RPM

240 Ly

5 kW at 1.500 RPM

250 Ly

5 kW at 1.500 RPM

250 Ly

5 kW at 1.500 RPM

260 Ly

6 kW at 1.500 RPM

260 Ly

6 kW

Battery charge current alternator 40 A

Alternator water-cooled, no brushes, synchronous

Sound level 5) 51 dBA

SPECIFICATIONS DIESEL ENGINE

Engine model

Number of cylinders

Cylinder capacity

Bore & stroke

Air consumption

Engine cooling

Fuel consumption (no load - full load)

L3E

3 x 76 x 70 mm

0.8 m³/min

water-cooled

1-3 l/hour

REMOTE CONTROL FOR WHISPER GENERATOR

40209102 DDC panel: Digital Diesel Control, standard for every Whisper generator
40209102 Additional 2nd panel: DDC panel/slave version for second start/stop location
See page 73 for optional displays, controls and pc-link

ACCESSORIES & OPTIONS

40230626TOP-COOL radiatorSee page 6040201879Radiator cooling kit engineSee page 5940201882Radiator cooling kit alternatorSee page 5940230610WATERHUSH exhaust systemSee page 6140201875Dry exhaust kit 11/2"See page 6140230205Fuel kitSee page 27

2) peak power 200% 3) 120 V / 50 or 60 Hz available as well 4) controlled by electronic governor 5) at 7 mtrs

standard

DIMENSIONS & WEIGHT

Length: 1060 mm
Width: 575 mm
Height: 640 mm
Dry weight: 380 kg
Dry exhaust pipe: Ø 1.5 inch BSP

Location oil refill cap: top & side

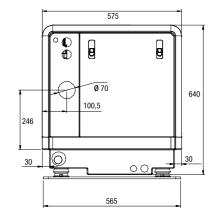
Max. operating angle: 25° in all directions

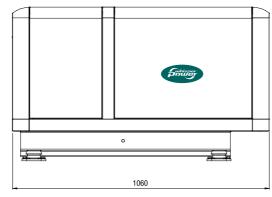


smart energy solutions

INSTALLATION DRAWING W-SC 20

40230205 Fuel kit





DIMENSIONS & WEIGHT

 Length:
 805 mm

 Width:
 525 mm

 Height:
 580 mm

 Dry weight:
 240 kg

 Dry exhaust pipe:
 Ø 1.5 inch BSP

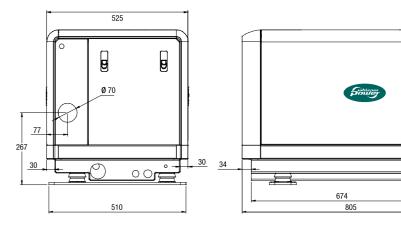
Location oil refill cap: top & side

Max. operating angle: 25° in all directions



smart energy solutions

INSTALLATION DRAWING W-SQ 6



W-SQ 8 Diesel generator 1.500 RPM Super Quiet series







DDC control panel 'Digital Diesel Control', supplied as standard with all sets

Art. no.

41106020 W-SQ 8 230 V / 50 Hz

MAIN SPECIFICATIONS

8 kW at 1.500 RPM Nominal power 2) 230 V - 35 A Nominal voltage 3) 50 Hz Output frequency 3) Power factor / cos phi ± 5% Voltage tolerance 4) Frequency tolerance (Hz) 4) ± 1% Voltage regulation capacitor 12 V (Optional) Starter battery alternator 50 A Battery charge current

Alternator water-cooled, no brushes, synchronous

Sound level 5) 54 dBA

SPECIFICATIONS DIESEL ENGINE

Engine model

Number of cylinders

Cylinder capacity

Bore & stroke

Air consumption

Engine cooling

Fuel consumption (no load - full load)

S3L2

3

3

3

1318 cc

3 x 78 x 92 mm

1.1 m³/min

water-cooled

1-3 l/hour

REMOTE CONTROL FOR WHISPER GENERATOR

40209102 DDC panel: Digital Diesel Control, standard for every Whisper generator
40209102 Additional 2nd panel: DDC panel/slave version for second start/stop location
See page 73 for optional displays, controls and pc-link

ACCESSORIES & OPTIONS

3-phase 3 x 230/400 VAC output Power take off for hydraulics (p.t.o.)

40230628 TOP-COOL radiator See page 60
40201864 Radiator cooling kit engine See page 59
40201878 Radiator cooling kit alternator See page 59
40201882 Fan control kit

40230611 WATERHUSH exhaust system See page 61

40201875 Dry exhaust kit 11/2" See page 61 40230205 Fuel kit See page 27

2) peak power 200% 3) 120 V / 50 or 60 Hz available as well 4) controlled by electronic governor 5) at 7 mtrs

W-SQ 12 Diesel generator 1.500 RPM Super Quiet series







DDC control panel 'Digital Diesel Control', supplied as standard with all sets

Art. no.

41107020 W-SQ 12 230 V / 50 Hz

MAIN SPECIFICATIONS

Battery charge current alternator 50 A

Alternator water-cooled, no brushes, synchronous

Sound level 5) 55 dBA

SPECIFICATIONS DIESEL ENGINE

Engine model

Number of cylinders

Cylinder capacity

Bore & stroke

Air consumption

Engine cooling

Fuel consumption (no load - full load)

S4L2

4

4

4

78 x 92 mm

1.5 m³/min

water-cooled

1-4 l/hour

REMOTE CONTROL FOR WHISPER GENERATOR

40209102 DDC panel: Digital Diesel Control, standard for every Whisper generator
40209102 Additional 2nd panel: DDC panel/slave version for second start/stop location
See page 73 for optional displays, controls and pc-link

ACCESSORIES & OPTIONS

3-phase 3 x 230/400 VAC output Power take off for hydraulics (p.t.o.)

40230629 TOP-COOL radiator See page 60

40201877 Radiator cooling kit engine See page 59

40201878 Radiator cooling kit alternator See page 59

40201882 Fan control kit

40230611 WATERHUSH exhaust system See page 61

 40230611
 WATERHUSH exhaust system
 See page 61

 40201875
 Dry exhaust kit 1½"
 See page 61

 40230205
 Fuel kit
 See page 27

2) peak power 200% 3) 120 V / 50 or 60 Hz available as well 4) controlled by electronic governor 5) at 7 mtrs

DIMENSIONS & WEIGHT

 Length:
 900 mm

 Width:
 575 mm

 Height:
 640 mm

 Dry weight:
 334 kg

 Dry exhaust pipe:
 Ø 1.5 inch BSP

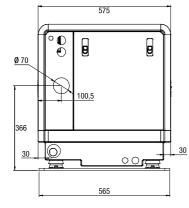
Location oil refill cap: top & side

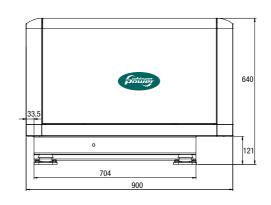
Max. operating angle: 25° in all directions



smart energy solutions

INSTALLATION DRAWING W-SQ 8





DIMENSIONS & WEIGHT

Length: 1060 mm

Width: 575 mm

Height: 640 mm

Dry weight: 380 kg

Dry exhaust pipe: Ø 1.5 inch BSP

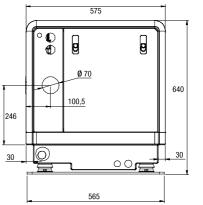
Location oil refill cap: top & side

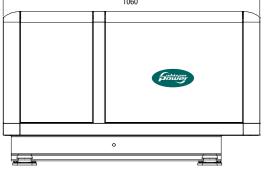
Max. operating angle: 25° in all directions



smart energy solutions

INSTALLATION DRAWING W-SO 12





standard

54 55

standard

W-SQ 16 Diesel generator 1.500 RPM Super Quiet series







DDC control panel 'Digital Diesel Control', supplied as standard with all sets

Art. no.

41108020 W-SQ 16 230 V / 50 Hz

MAIN SPECIFICATIONS

16 kW at 1.500 RPM Nominal power 2) 230 V - 70 A Nominal voltage 3) 50 Hz Output frequency Power factor / cos phi ± 5% Voltage tolerance Frequency tolerance (Hz) ± 3% Voltage regulation capacitor 12 V (Optional) Starter battery alternator 50 A Battery charge current

Alternator water-cooled, no brushes, synchronous

Sound level 4) 56 dBA

SPECIFICATIONS DIESEL ENGINE

Engine model

Number of cylinders

Cylinder capacity

Bore & stroke

Air consumption

Engine cooling

Fuel consumption (no load - full load)

S4Q2

4

4

2505 cc

4 x 88 x 103 mm

2.1 m³/min

water-cooled

1-5 l/hour

REMOTE CONTROL FOR WHISPER GENERATOR

40209102 DDC panel: Digital Diesel Control, standard for every Whisper generator
40209102 Additional 2nd panel: DDC panel/slave version for second start/stop location
See page 73 for optional displays, controls and pc-link

ACCESSORIES & OPTIONS

3-phase 3 x 230/400 VAC output
Power take off for hydraulics (p.t.o.)

40230630
TOP-COOL radiator
Radiator cooling kit engine
40201888
Radiator cooling kit alternator
40201882
Fan control kit

40230612
WATERHUSH exhaust system
Optional
Optional
See page 60
See page 59
See page 59

2) peak power 200% 3) 120 V / 50 or 60 Hz available as well 4) at 7 mtrs

See page 61

See page 27

W-SQ 20 Diesel generator 1.500 RPM Super Quiet series







DDC control panel 'Digital Diesel Control', supplied as standard with all sets

Art. no.

41101220 W-SQ 20 230 V / 50 Hz

MAIN SPECIFICATIONS

Nominal power 2)

Nominal voltage 3)

Output frequency

Power factor / cos phi

Voltage tolerance

Frequency tolerance (Hz)

Voltage regulation

20 kW at 1.500 RPM

230 V - 87 A

10

24

250 Hz

26

27

28

48

48

48

48

48

48

Starter battery 12 V (Optional)
Battery charge current alternator 50 A

Alternator air-cooled, no brushes, synchronous

Sound level 4) 58 dBA

SPECIFICATIONS DIESEL ENGINE

Engine model

Number of cylinders

Cylinder capacity

Bore & stroke

Air consumption

Engine cooling

Fuel consumption (no load - full load)

S4S

4

4

4

2331 cc

4 x 94 x 120 mm

2.8 m³/min

water-cooled

1-6 l/hour

REMOTE CONTROL FOR WHISPER GENERATOR

40209102 DDC panel: Digital Diesel Control, standard for every Whisper generator
40209102 Additional 2nd panel: DDC panel/slave version for second start/stop location
See page 73 for optional displays, controls and pc-link

ACCESSORIES & OPTIONS

3-phase 3 x 400 VAC output Optional
Power take off for hydraulics (p.t.o.) Optional
40230632 TOP-COOL radiator See page 60
40201897 Radiator cooling kit engine See page 59
40201889 Dry exhaust kit 2" See page 59
40230205 Fuel kit See page 27

2) peak power 200% 3) 120 V / 50 or 60 Hz available as well 4) at 7 mtrs

standard

DIMENSIONS & WEIGHT

Length: 1160 mm
Width: 680 mm
Height: 700 mm
Dry weight: 454 kg
Dry exhaust pipe: Ø 1.5 inch BSP

Location oil refill cap: top

Max. operating angle: 25° in all directions

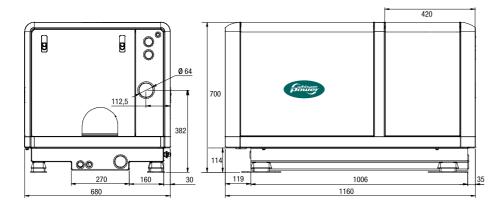


smart energy solutions

INSTALLATION DRAWING W-SQ 16

40230205 Fuel kit

40201875 Dry exhaust kit 11/2"



DIMENSIONS & WEIGHT

 Length:
 1260 mm

 Width:
 680 mm

 Height:
 800 mm

 Dry weight:
 580 kg

 Dry exhaust pipe:
 Ø 2 inch BSP

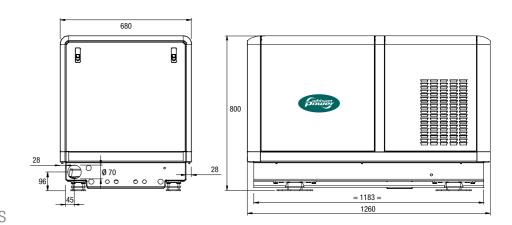
Location oil refill cap: top

Max. operating angle: 25° in all directions



smart energy solutions

INSTALLATION DRAWING W-SO 20



56 57

standard

W-SQ 25 Diesel generator 1.500 RPM Super Quiet series







DDC control panel 'Digital Diesel Control', supplied as standard with all sets

Art. no.

41101020 W-SQ 25 230 V / 50 Hz

MAIN SPECIFICATIONS

Nominal power ²)

Nominal voltage ³)

Output frequency ³)

Power factor / cos phi

Voltage tolerance

Frequency tolerance (Hz)

Voltage regulation

Starter betters

Starter battery 12 V (Optional)
Battery charge current alternator 50 A

Alternator air-cooled, no brushes, synchronous

Sound level 4) 58 dBA

SPECIFICATIONS DIESEL ENGINE

REMOTE CONTROL FOR WHISPER GENERATOR

40209102 DDC panel: Digital Diesel Control, standard for every Whisper generator
40209102 Additional 2nd panel: DDC panel/slave version for second start/stop location
See page 73 for optional displays, controls and pc-link

ACCESSORIES & OPTIONS

3-phase 3 x 230/400 VAC output Optional
Power take off for hydraulics (p.t.o.) Optional
40230632 TOP-C00L radiator See page 60
40201897 Radiator cooling kit engine See page 59
40201889 Dry exhaust kit 2" See page 59
40230205 Fuel kit See page 27

2) peak power 200% 3) 120 V / 50 or 60 Hz available as well 4) at 7 mtrs

standard

Radiator Cooling kits



Radiator Cooling kit, including expansion tank.

Art. no.

RADIATOR COOLING KITS - SIDE COOLI<mark>ng</mark>

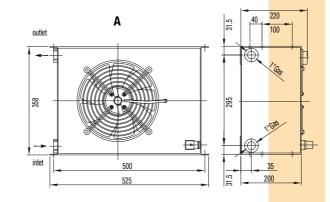
40201321	Radiator cooling kit alternator for	W-S	C 3	
40201878	Radiator cooling kit alternator for	W-S	C 6, W-SC 10	
		W-S	Q 6, W-SQ 8, W-SQ 12	(drawing A)
40201888	Radiator cooling kit alternator for	W-S	Q 16	(drawing B)
40201879	Radiator cooling kit engine for	W-S	C 6 and W-SQ 6	(drawing A)
40201864	Radiator cooling kit engine for	W-S	C 10 and W-SQ 8	(drawing B)
40201877	Radiator cooling kit engine for	W-S	Q 12 and W-SQ 16	(drawing C)
40201897	Radiator cooling kit engine for	W-S	Q 20 and W-SQ 25	(drawing D)
	(no radiator needed for the alternator)			

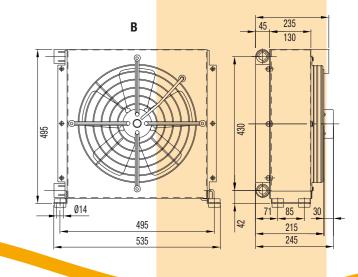
As an alternative of the TOP-COOL radiator system two separate radiator cooling kits for the diesel engine and the AC alternator can be installed.

INSTALLATION EXAMPLE



INSTALLATION DRAWINGS RADIATOR COOLING KITS





DIMENSIONS & WEIGHT

 Length:
 1260 mm

 Width:
 680 mm

 Height:
 800 mm

 Dry weight:
 580 kg

 Dry exhaust pipe:
 Ø 2 inch BSP

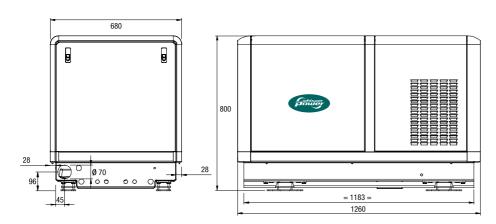
Location oil refill cap: top

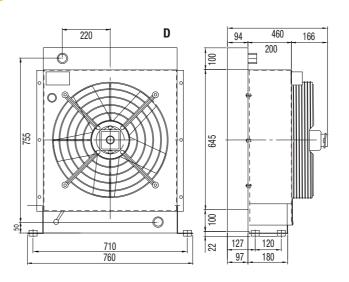
Max. operating angle: 25° in all directions

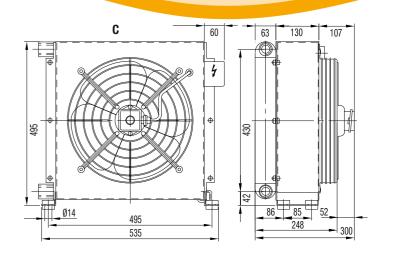


smart energy solutions

INSTALLATION DRAWING W-SQ 25







TOP-COOL **Radiator system**





Art. no.

WHISPERPOWER TOP-COOL RADIATOR SYSTEM

This integrated roof mounted system is holding two radiators for cooling the WhisperPower generator. One radiator for the diesel engine and the other radiator is used for the cooling of the AC alternator.

The two expansion tanks are integrated in the system. The expansion tanks are always positioned at the right altitude: no room for installation mistakes any longer.

The system is made from high quality aluminium and is weather protected thanks to the anti corrosion treatment.

40230626	TOP-COOL Radiator for W-SC 6 and W-SQ 6	

40230627	TOP-COOL Radiator for W-SC 10
40230628	TOP-COOL Radiator for W-SQ 8
40230629	TOP-COOL Radiator for W-SQ 12
40230630	TOP-COOL Radiator for W-SQ 16

40230631 TOP-COOL Radiator for W-SC 15, W-SQ 12 3ph, W-SQ 16 3ph 40230632 TOP-COOL Radiator for W-SC 20, W-SQ 20 and W-SQ 25

TECHNICAL SPECIFICATIONS

/oltage	230 VAC
requency	50/60Hz

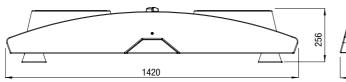
Frame material Aluminium, powder coated Color White (RAL9003)

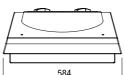


DIMENSIONS & WEIGHT

1420 mm 584 mm 256 mm

Total weight: 42-52 kg*





Exhaust Systems



WhisperPower WATERHUSH exhaust system, mounted on a generator set

Dry Exhaust kit

WHISPERPOWER WATERHUSH® EXHAUST SYSTEM

This all-in-one exhaust system is available as a kit for mounting on the backside of the WhisperPower generator set.

Thanks to the WATERHUSH exhaust system the exhaust gases will be cooled in such way that a rubber hose is sufficient to do the job.

Advantages of the WhisperPower WATERHUSH exhaust system:

- Effective sound protection. Low noise and less vibrations thanks to the integrated silencers and the robust metal sound shield.
- More space will be available inside the vehicle. thanks to the compact dimensions.
- All-in-one exhaust system: less installation time. The system can be directly connected to a rubber exhaust hose.
- Integrated water cooling of the exhaust fumes. No hot gases will leave the system

40230610 WATERHUSH exhaust system for W-SC 6, W-SQ 6 and W-SC 10* WATERHUSH exhaust system for W-SQ 8 and W-SQ 12*

40230612 WATERHUSH exhaust system for W-SQ 16*



* Available 2012

DRY EXHAUST KIT

Art. no.

Although the WATERHUSH exhaust system is in most cases the best choice for installation in mobile vehicles, there are specific situations where the implementation of a Dry Exhaust kit is a good alternative.

The Dry Exhaust kit contains two silencers: an absorption and a resonance muffler.


40201325 Dry exhaust kit 1" for W-GV 4 and W-GV 7i

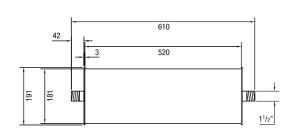
40201320 Dry exhaust kit 1" for W-SC 6

40201875 Dry exhaust kit 1.5" for W-SC 10, W-SQ 6, W-SQ 8, W-SQ 12 and W-SQ 16

40201889 Dry exhaust kit 2" for W-SQ 25

INSTALLATION DRAWING ABSORPTION MUFFLER / RESONANCE MUFFLER 1.5 INCH







smart energy solutions

Length: Height:

* depending on type



smart energy solutions





smart energy solutions

W-TG 3000 Portable diesel generator



Compact and complete



Ready-to-use: 2 sockets for 230V / 50 Hz.

Art. nr.

41401001 W-TG 3000

TRANSPORTABLE DIESEL GENERATOR W-TG 3000

The WhisperPower transportable generator is fully self contained (fuel tank, starter battery, exhaust) and is ready to use "out of the box" Being less quieter than our standard watercooled generator systems, the W-TG 3000 complies with CE regulations for use of transportable machinery in public area's: 2000/14/CE.

Standard features: Automatic air bleeding mechanism, AC Voltmeter,
AC circuit breakers, additional DC output, DC over current protection, extra large
fuel tank with fuel gauge, large capacity exhaust silencer, starter battery.

GENERATOR SPECIFICATIONS

Continuous power 2.8 kW (at power factor $\cos \text{phi} = 1.0$)

Maximum power3 kWNominal voltage230 VNominal frequency50 Hz ±Maximum current13 AmpsNominal speed3000 rpmVoltage regulationAVR

DC output 12 V / 8,3 Amps
Running time at full tank 12 hours @ 1kW

ENGINE SPECIFICATIONS

Engine 1 cylinder, 4 stroke, air cooled

direct injection, diesel engine

5 HP Continuous power Bore and stroke 78 x 64 mm Displacement 306 cc Cooling system Forced air cooling 1,1 Liter Lube oil capacity Starting system Electric Included Starter battery AVR Voltage regulation 12,5 Liter Fuel tank capacity

Alarms Low oil pressure alarm

W-GV 4 Basic Genverter Variable speed generator





W-GV 4 Basic, service side



DDC control panel 'Digital Diesel Control', supplied as standard with all sets

Art. no.

41002000 W-GV 4 Basic

AC SYSTEM SPECIFICATIONS

System output continuous

Max output power

Output voltage / frequency

Harmonic distortion

Parallel operation

3.8 kW at max rpm

36 A

230 V / 50 Hz ¹)

<5%

max. 2 units

ALTERNATOR SPECIFICATIONS

Type Permanent Magnet Alternator (PM)

RPM range 2400-3600 rpm

Efficiency 94%

ENGINE SPECIFICATIONS

Engine WhisperPower

Cylinder 1 Capacity 300

Capacity 300 cc
Engine cooling oil-cooled / internal radiator

Fuel consumption (no load - full load)

O.8 - 1.5 I/hr

Starting electrical

Starter battery 12 V / 55 Ah

REMOTE CONTROL FOR GENVERTER BASIC

40209102 DDC panel: Digital Diesel Control, standard for every Whisper generator
 40209102 Additional 2nd panel: DDC panel/slave version for second start/stop location
 See page 73 for optional displays, controls and pc-link

ACCESSORIES FOR W-GV 4 BASIC, W-GV 4DC AND W-GV 7i

40201325 Kit (1") dry exhaust 40230205 Fuel Kit

1) 120 V / 60 Hz optional Available late 2011

standard

DIMENSIONS & WEIGHT

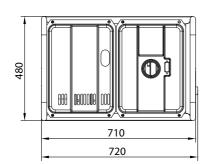
 Length:
 720 mm

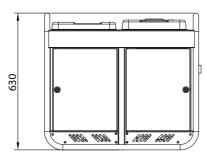
 Width:
 480 mm

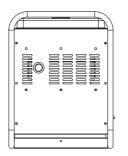
 Height:
 630 mm

Dry weight: 106 kg including starter

battery







DIMENSIONS & WEIGHT

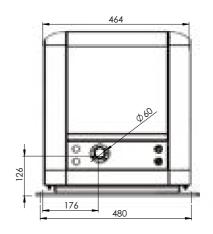
Length: 630 mm
Width: 480 mm
Height: 520 mm


Dry weight: 92 kg
Dry exhaust pipe: Ø 1 inch BSP



smart energy solutions

INSTALLATION DRAWING W-GV 4 BASIC





smart energy solutions

W-GV 4DC Genverter DC generator variable speed



DC Generator / Battery charger





DDC control panel 'Digital Diesel Control', supplied as standard with all sets

Art. no.

41003000 W-GV 4DC available from Q4-2011

DC SYSTEM SPECIFICATIONS

Input voltage (grid) 90 - 260 VAC
Input frequency (grid) 47 - 63 Hz
Battery voltage, nominal 24 VDC or 48 VDC

Battery charging current 150 A (adjustable) or 75 A / 48 VDC Charge characteristic 3-step, IUoUo, temp. compensated

ALTERNATOR SPECIFICATIONS

Type Permanent Magnet Alternator (PM)

Continuous rated power 3000 rpm

Significancy

3.3 kW
94%

RPM variable speed or fixed

ENGINE SPECIFICATIONS

Engine WhisperPower
Cylinder 1
Capacity 300 cc
Engine cooling radiator cooled
Fuel consumption (no load - full load) 0.8 - 1.5 l/hr
Starting electrical

Starter battery 12 V / 55 Ah (optional)

12 V Batterycharger included

REMOTE CONTROL FOR GENVERTER 4DC GENERATOR

40209102 DDC panel: Digital Diesel Control, standard for every Whisper generator

standard

FOR ACCESSORIES SEE W-GV 4 BASIC (PAGE 65)



DIMENSIONS & WEIGHT

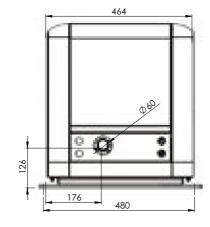
Length:630 mmWidth:480 mmHeight:520 mm

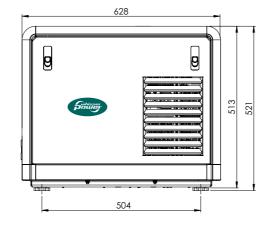
Dry weight: 80 kg
Dry exhaust pipe: Ø 1 inch BSP



smart energy solutions

INSTALLATION DRAWING W-GV 4DC





W-GV 7i Genverter

Hybrid generator variable speed





Genverter W-GV 7i Genverter Power Centre (inverter/battery Charger)



Genverter W-GV 7i Monitoring & Control panel: Generator Control (DDC), Extended Inverter / Charger Control + Ah Counting.

Art. no.

41004200 W-GV 7i 230 V / 3.8 kVA + 2.0 kVA 12 VDC Combi, dry exhaust 41004400 W-GV 7i 230 V / 3.8 kVA + 3.5 kVA 24 VDC Combi, dry exhaust W-GV 7i 230 V / 3.8 kVA + 3.5 kVA 48 VDC Combi, dry exhaust

Variable speed 2400-3400 rpm

Combined system output 7 kW / 24/48 VDC, 5.8 kW / 12 V models

Generator power (running engine) 3.8 kW

Silent power (inverter mode) 2.0 kVA / 12 V, 3.5 kVA 24/48 VDC

INVERTER / GENERATOR SPECIFICATIONS

Peak output AC 60.0 A Nominal voltage AC 230 Vac Nominal current AC (combined) 30.0 A Nominal frequency AC 50.0 Hz Thd nominal operation AC <5% Leading or lagging power factor 0.1 - 1Parallel use (multiple systems) Not possible 12 V 55 Ah Capacity (starter) battery (AGM)

Starter battery charge current 10 A maintenance charger

BATTERY CHARGER SPECIFICATIONS

Charge current 12V model 100A, 24V model 90A, 48V model 50A

Charge characteristic 3-step, IUoUo
AC Shorepower 190 - 260 Vac
Temperature sensor Yes

icinperature serisor

MECHANICAL SPECIFICATIONS

Cooling radiator cooled

Max. Operation angle (in all directions)

Temperature range operational

25°

-20°C to 60°C

Relative humidity, none condensing

Remote control Genverter 7i Control

DIESEL ENGINE

Engine model Whisper WP1

Number of cylinders 1
Cylinder capacity 300 cc

Air consumption 0.42 m³/min @3000rpm

Engine cooling

Fuel consumption (no load-full load)

radiator cooled

0.8-1.5 ltrs/hrs

FOR ACCESSORIES SEE W-GV 4 BASIC (PAGE 65)

1) Delivered with separate Combi inverter / charger cabinet HxWxD 500 x 316 x 360 mm Weight appr. 20 Kg.

DIMENSIONS & WEIGHT

Generator		Combi - enclosure
Length:	630 mm	500 mm
Width:	480 mm	360 mm
Height:	520 mm	300 mm

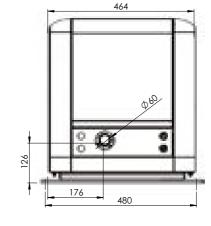
Dry weight: 92 kg 25 kg

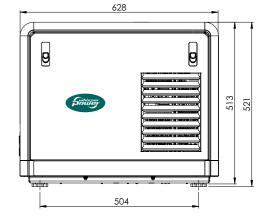
Dry exhaust pipe: \emptyset 1 inch BSP inner thread



smart energy solutions

INSTALLATION Drawing W-GV 7i





W-GV 7i Genverter Hybrid generator variable speed

68

COMBINED SOLAR/WIND/DIESEL SYSTEM

For applications with energy consumption of some 5 kWh per day (e.g. in homes for a family of four) like in cabins, chalets, private homes, remote communication sites and back up systems, the Genverter 7i plus Battery Pack is an ideal solution to provide AC and DC power during periods Wind and Solar power sources are insufficient powerful.

KEY FEATURES OF SUCH SYSTEM:

Plug-and-play configuration with the following key components: maintenance free long life GEL, AGM or Lithium-ION battery pack, cable connections between the battery and the Genverter, a variable speed diesel generator with high efficient permanent magnet fly wheel alternator, a premium class power electronics module containing a high efficient sine wave inverter, a switch-mode high efficient battery charger and an automatic transfer switch between land/inverter and consumers. Optional: solar array charge regulator with MPP control and monitoring protection devices and breakers - solar modules and/or wind generator (have to be ordered separately). The oil cooler/radiator is coming as standard with the system. An additional boiler/heater kit is available to connect

the boiler/heater to the power Genverter power system (See page 28 of this catalogue).

Please consult us for you specific system requirements





COMING UP!

GRID INDEPENDER -HYBRID POWER SYSTEM FOR REMOTE LOCATIONS

Solar / Wind Back-up system, comprising

- 4 kW diesel generator 230 V/50Hz
- 3.5 kW sine wave inverter 230V/50Hz
- 3-Step Battery Charger
- 2 kW Solar Change Regulator (MPPT)
- 30 liter Dieseltank
- 220 Ah / 24 VDC GEL battery
- Boiler / Heating heat-exchange connection.
- Size (preliminary): HxWxD 150 x 60 x 50 in mm

WHISPERPOWER POWER PACKS

We offer complete power packs which can be installed in cabins, containers and shelters.

The watercooled diesel generator can be used for heating purposes as well.

These systems are normally delivered with:

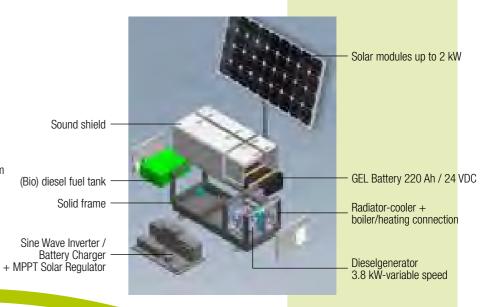
- Radiators and expansion tanks for cooling
- Exhaust mufflers
- Diesel fuel tank
- 230 V (or 120 V) AC outlets
- Fuses for fans
- Inverter / battery charger
- Solar voltage regulator (MPPT)

Also available for 3-phase output voltage. Monitoring & Control (on unit and remote).

MODELS

W-SQ 6	Pre-Install
W-SQ 8	Pre-Install
W-SQ 12	Pre-Install
W-SQ 16	Pre-Install
W-SQ 20	Pre-Install
W-SQ 25	Pre-Install

W-SQ 6 Pre-installed, ready to use

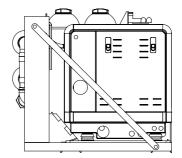


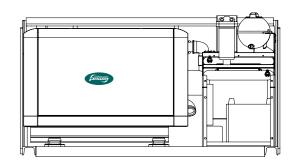
INSTALLATION **DRAWING**

(System W-SQ 6 pre-installed)



smart energy solutions







for general use Smart energy solutions











smart energy solutions

Remote Control panels



DDC control panel 'Digital Diesel Control'



WhisperConnect Interface

Art. no.

REMOTE CONTROL FOR WHISPER GENERATOR

WhisperPower generator sets are supplied with the very advanced digital "Digital Diesel Control" system (DDC).

The DDC performs automatic starting and stopping, it offers many monitoring functions and shows a large number of actual and historical parameters. Further it supports faultfinding and maintenance.

Suitable to operate with conventional or CAN-bus based communication protocols.

40209102 DDC panel: Digital Diesel Control, standard for every Whisper generator
40209102 Additional 2nd panel: DDC panel/slave version for second start/stop location

standard plus price

67030510 PC Link Industrial, RS485/USB ISO

- to connect DDC / Whisper Control to Internet and/or PC

INTERFACE TO OTHER BUS SYSTEMS

67031550 WhisperConnect Interface:

from Whisper system (RS 485) to for example MasterBus,

includes connectors and 1 metre of cable.



Remote Control panels



High resolution full color touch screen (7 Inch)



WhisperConnect Interface, standard delivered with 'touch' panel



COMING UP:

3.5 inch full colour touch screenpanel (Autumn 2011)

Art. no.

FULL COLOR TOUCH SCREEN (7 INCH): OPTIONAL

All relevant information about the generator system is clearly indicated on this high resolution 7' TFT widescreen (16:9) display with LED backlight and full vector graphic capabilities. The panel include a set-up mode for automatic starting and stopping, high accuracy Volt/Hz/A/kVA read-out and a starter battery status indicator. Extended historical information, time-to-service and various alarms are standard features for the touch screen display.

Suitable to operate with conventional or CAN-bus based communication protocols.

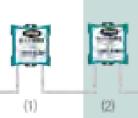
- 7' TFT color display, LED backlight
- 800 x 480 pixel (WVGA) resolution, 64 K colors
- Advanced vector graphics
- Resistive touchscreen
- 64 MB user memory
- 10/100 Ethernet interface, USB interface
- Connection to bus systems using optional plug-in modules
- Slim design. Mounting depth less than 50 mm

40280101 Full color touch screen (7 Inch)

67030501 WhisperConnect Interface PS:

from Whisper system (RS 485) to for example MasterBus, including Power Supply, includes connectors and 1 metre of cable.



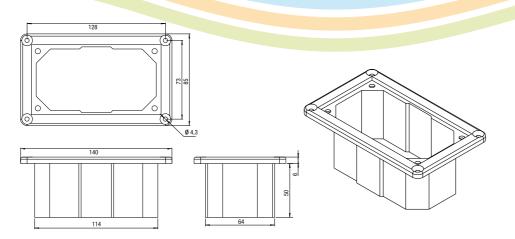


For connection between 7 Inch Touch-Panel and Whisper are WhisperConnect interface (1) and Mod-Bus interface (2) required

INSTALLATION DRAWING DDC PANEL



smart energy solutions

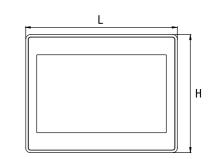


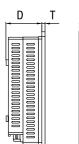
DIMENSIONS

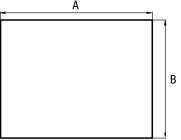


smart energy solutions

INSTALLATION DRAWING TOUCH SCREEN 7 INCH







Cut-out

WBM WhisperPower Battery Monitor





HIGH PRECISION BATTERY MONITOR

- The window to your battery
- Accurate energy monitoring of one or two battery banks
- No sudden empty battery: precise 'time remaining' indicator (hrs, min)
- Calculation of ampere hours consumed
- State of charge indicator in %
- Various programmable alarms
- Easy to use, plug and play installation

Art. Nr.	Item
40290300	WBM 6mtr Connection accessory kit
40290301	WBM 12mtr Connection accessory kit
40290303	WBM 3mtr Quick Connection kit
40290304	WBM 10mtr Temperature sensor kit
40290305	WBM-RS-232 Communication kit
40290306	WBM-USB Communication kit
40290307	WBM1:5 Voltage prescaler kit
40290308	WBM Alarm output expander kit
40290320	WBM1200A/50mV shunt
40290321	WBM1200A/50mV shunt (aanpassen txt)

SPECIFICATIONS BATTERY MONITOR

Parameter Art. Nr.		WBM-Basic 40290310	WBM-Pro 40290311	WBM-Pro HV 40290312
Technical specifi	cations			
Supply voltage range	је	9.35 VDC	9.35 VDC	14.70 VDC
Supply current ¹⁾ :	@Vin=24VDC	7 mA	7 mA	5 mA (@Vin=48VDC)
	@Vin=12VDC	9 mA	9 mA	6 mA (@Vin=36VDC)
Input voltage range	(auxiliary battery)	2.35 VDC	2.35 VDC	2.35 VDC
Input voltage range	(main battery)	0.35 VDC	0.35 VDC	0.70 VDC
Input current range	2)	-999+999A	-9999+9999A	-9999+9999A
Battery capacity ran	nge	20999 Ah	209990 Ah	209990 Ah
Operating temperat	ture range	-20+50°C	-20+50°C	-20+50°C
Readout resolution	: voltage	± 0.1V (035V)	± 0.01V (035V)	± 0.01V (070V)
	current	± 0.1A (0100A)	± 0.1A (0200A)	± 0.1A (0200A)
	current	± 1A (100999A)	± 1A (2009999A)	± 1A (2009999A)
	capacity range	± 0.1Ah (0100Ah)	± 0.1Ah (0200Ah)	± 0.1Ah (0200Ah)
	capacity range	± 1Ah (100999Ah)	± 1Ah (2009990Ah)	± 1Ah (2009990Ah)
	state-of-charge (0100%)	± 0.1%	± 0.1%	± 0.1%
	time remaining (024hrs)		± 1 mn	± 1 mn
	time remaining (24240hrs)		± 1 hr	± 1 hr
	temperature (-20+50°C)3)		± 0.5°C	± 0.5°C
Voltage measureme	ent accuracy	± 0.3%	± 0.3%	± 0.3%
Current measurem	ent accuracy	± 0.4%	± 0.4%	± 0.4%
Dimensions :	frontpanel / body diameter	ø 64 mm / ø 52 mm	ø 64 mm / ø 52 mm	ø 64 mm / ø 52 mm
	total depth / weight	79 mm / 95 gr	79 mm / 95 gr	79 mm / 95 gr
Shunt dimensions :	footprint	45 x 87 mm	45 x 87 mm	45 x 87 mm
	height	17 mm (base) / 35 mm	17 mm (base) / 35 mm	17 mm (base) / 35 mm
		(high current fasteners)	(high current fasteners)	(high current fasteners)
	weight	145 gr	145 gr	145 gr

Measured with backlight and alarm relay turned off. ²⁾ Depends on selected shunt. With standard delivered 500A/50mV shunt (350A continuous), the range is limited to -600..+600A.

Maintenance free heavy-duty **batteries** AGM power









Art. no.

AGM POWER

Adiii i o	**=::		
	Type	Dimensions (I x w x h)	Weight
40290060	12 V / 55 Ah deep cycle AGM battery *)	229 x 138 x 235 mm	18 kg
40290061	12 V / 80 Ah deep cycle AGM battery *)	350 x 167 x 180 mm	24 kg
40290031	12 V / 100 Ah deep cycle AGM battery *)	328 x 172 x 222 mm	30 kg
40290062	12 V / 145 Ah deep cycle AGM battery *)	340 x 173 x 285 mm	44 kg
40290063	12 V / 200 Ah deep cycle AGM battery *)	522 x 240 x 219 mm	60 kg
40290064	12 V / 260 Ah deep cycle AGM battery *)	520 x 268 x 220 mm	74 kg

M8 Bolt connection for all battry models

Deep cycle Absorbed Glass Mat battery with 10 years floating design life, specially designed for frequent cyclic discharge usage. By using strong grid and specific paste plate, it makes battery have 30% more cyclic life time than standby series. Products are applicable for marine, mobile energy and PV energy systems.



SPECIFICATIONS BATTERY

55 Ah 80 Ah 1	100 A 145 Ah 200 Ah 260 Ah
---------------	----------------------------

Charge/discharge parameter

Constant voltage Charging (IU, float) 13.60 to 13.80 VDC at 25°C Cyclic Charging (IUU, absorption) 14.25 to 14.60 VDC at 25°C

Recommended charging current limit 16.5 A 24.0 A 30.0 A 44.0 A 60.0 A 78.0 A

(higher possible) Temperature ratio 4 mv / cell / °C

Discharge cut off voltage 1.70 V at 0.2 °C (A) <= 1.0 °C

100% depth of discharge D.O.D.

Rated Capacity at 25°C

20 hr discharge	58.6 Ah	85.3 Ah	104 Ah	167 Ah	226 Ah	278 Ah	
10 hr discharge	55.0 Ah	80.0 Ah	100 Ah	145 Ah	200 Ah	260 Ah	
5 hr discharge	44.5 Ah	65.0 Ah	89 Ah	131 Ah	180 Ah	220 Ah	

Peukert Coefficient 1.21<P<1.24

Time reserve 92 min. 146 min. 190 min. 305 min. 455 min. 630 min.

min. 25 ampére discharge

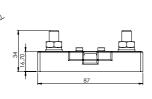
Self discharge less as 3% per month at 25°C Storage time AGM-power batteries can be stored for maximum

6 months at 25°C. Charging recommended before using.

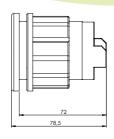
Battery parameters

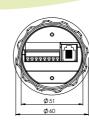
Cranking amps at 25°C (5 sec) 550 A 800 A 1000 A 1450 A 2000 A 2600 A Cycle life (at 80% of D.O.D.) 400 400 400 Internal resistance (approx.) $6.0 \text{ M}\Omega$ $5.5 \text{ M}\Omega$ $5.0 \text{ M}\Omega$ $4.5 \text{ M}\Omega$ $4.0 \text{ M}\Omega$ $3.5 \text{ M}\Omega$

> *) 10 Hr discharge rate to 1.75 V per cell at 25°C, See our data sheets for 20 Hr/ 100 Hr discharge rates

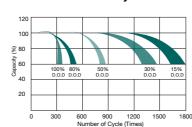




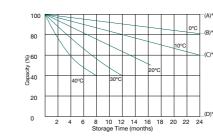




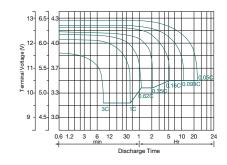
Life characteristics of cyclic use



Storage characteristics



Discharge characteristics curve



smart energy solutions

Maintenance free heavy-duty batteries GEL power









Art. no.

GEL POWER - 12 VOLT BATTERIES

	Type	dimensions (I x w x h)	weight
40290070	12 V / 100 Ah deep cycle pure GEL battery*	328 x 172 x 222 mm	30 kg
40290071	12 V / 145 Ah deep cycle pure GEL battery '	340 x 173 x 280 mm	44 kg
40290072	12 V / 180 Ah deep cycle pure GEL battery '	530 x 209 x 214 mm	53 kg
40290073	12 V / 225 Ah deep cylce pure GEL battery 3	*) 522 x 240 x 219 mm	65 kg

Deep cycle GEL battery, with 12 years floating design life, superiorly designed for frequent cyclic discharge applications under extreme temperatures. Strong grid applied to insure reliable performance under frequent cyclic discharge use. 400 Cycles could be available at 100% DOD. Offering extra-durable cyclic performance, high efficiency of recovery, which is more suitable for solar, mobility, marine and deep discharge UPS.

SPECIFICATIONS BATTERY

		100 Ah	145 Ah	180 Ah	225 Ah
Charge/dis	scharge parameter				
Constant vol	tage Charging (IU, float)	13.60 to 13	.80 VDC at 25	5°C	
Cyclic Charg	ing (IUU, absorption)	14.25 to 14	.60 VDC at 25	5°C	
Recommend	led charging current limit	20 A	29 A	36 A	45 A
(higher poss	ible)				
Temperature	ratio	4 mv / cell /	°C		
Discharge cu	ut off voltage	1.70 V at 0.2	2 °C (A) <=	1.0°C	
100% depth	of discharge d.o.d.				
Rated Capa	city at 25°C				

Rated Capa	city at 25°C					
20 hr discha	rge	100 Ah	145 Ah	180 Ah	225 Ah	
10 hr discha	rge	95 Ah	136 Ah	169 Ah	209 Ah	
5 hr discharg	ge	84 Ah	117 Ah	146 Ah	181 Ah	
Peukert Coef	fficient	1.21 <p<1.24< th=""><th>ļ.</th><th></th><th></th></p<1.24<>	ļ.			
Time reserve	min. 25 ampére discharge	165 min.	261 min.	341 min.	450 mi	
Self discharg	je	less as 3% p	per month at 25°C			
Storago timo		ACM nower	hattorice can	ha ctared for	mavimu	

Storage time		AGM-power	batteries of	can be stored for	maximum
		6 months at	25°C. Cha	arging recommended	before using.
Battery par	ameters				
Cranking am	ps at 25°C (5 sec)	1000 A	1450 A	1800 A	2250 A
Cycle life (at	80% of D.O.D)	600	600	600	600

 $7.5\,\mathrm{M}\Omega$

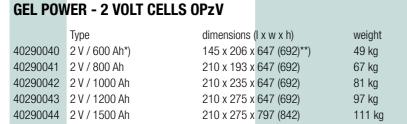
*) 20 Hr discharge rate to 1.75 V per cell ad 25°C. These long life deep cycle batteries are pure GEL (Not just Gel topping), guaranteeing the longest life time and cycle life. 400 Cycles at 100% DOD,

See our data sheets for 20 Hr/ 100 Hr discharge rates

 $5.0~\mathrm{M}\Omega$

 $6.0 \text{ M} \Omega$ $4.0 \text{ M} \Omega$

Internal resistance (approx.)



*) Capacity at 10 hrs discharge at 20°C. **) (this value) Includes valve on top.

OPzV type battery for verticle or horizontal use with tubular plates for extended cycle life (80% DOD > 1200 cycles).

6 Cells needed for a 12 V battery configuration, 12 cells needed for a 24 VDC configuration

Maintenance free heavy-duty batteries ION power









Art. no.

ION POWER*) - LITHIUM-ION BATTERIES

\		Туре	dimensions (I x w x h)	weight
	40290050	3.2 V / 40 Ah**)	116 x 44 x 183 mm	1.5 kg
	40290051	3.2 V / 100 Ah	179 x 62 x 218 mm	3.5 kg
	40290052	3.2 V / 160 Ah	209 x 65 x 280 mm	5.6 kg
	40290053	3.2 V / 200 Ah	183 x 100 x 280 mm	7.3 kg
	40290054	3.2 V / 400 Ah	461 x 65 x 285 mm	13.5 kg
	40290055	3.2 V / 700 Ah	627 x 67 x 306 mm	21 kg
	40290056	3.2 V / 1000 Ah	850 x 71 x 375 mm	33 kg



Price at request

Important

Ask for our comprehensive datasheets & Li-ION charge recommendations.

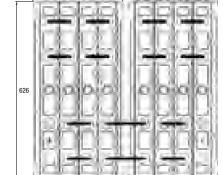


*) Long life ultra safe Lithium-ION batteries for extended (deep) cycle life. Lighter, smaller and more durable than lead acid batteries. **) Charge voltage max 4.0 VDC, discharge voltage max 2.8 VDC. For 12 V 4 cells are needed, for 24 V 8 cells are needed. High - DC configurations can be obtained in one bank. Cells in such case

n be obtained in one bank. Cells in such case pre-installed in heavy duty container. Battery management system to be included. Cycle life: 3000 cycles at 80% DOD, 5000 cycles at 70% DOD



DRAWING 24 V / 700 AH SERIES CONFIGURATION



White and Decrease Occasions are

WhisperPower System example:

24V / 1000 Ah Ion Power, installed in Dental Service Vehicle. Genverter 4 Basic, operates as back-up generator.



smart energy solutions

smart energy solutions

Custom fit with carriages and frames

Easy installation and maintenance



Heavy-duty applications Special designs



WhisperPower also offers smart solutions for the installation and maintenance of your generator systems. We have developed a compact and easily accessible method for our custom made systems that features a sliding carriage and pre-installable frame that meets your specific needs. If you have any particular requirements, contact WhisperPower and we will provide a tailored solution developed just for you.

Custom made systems: Built to fit with turnkey installation

Say goodbye to installation problems and let WhisperPower custom build and supply your complete generator system. Our Research & Development department will design a fitting solution that meets all your requirements. The technical specialists in our workshop put together the entire installation with all the right accessories, and if required with a rack or carriage for easy installation in your vessel, building or vehicle. WhisperPower delivers your entire system complete with turnkey installation.





Whispe the wa that me

WhisperPower Slide Out System®
Especially for smaller vehicles (and vessels),
WhisperPower has developed a practical
carriage with a slide out frame for the
WhisperPower generator set. This offers
fast and easy maintenance and servicing.
Every carriage is custom made based on
the specific project specifications.

Sliding carriage for easy service:

Plug and play system: Frames with complete installation

WhisperPower is unique in the industry for the way we work with pre-installed frames that meet your specific size and installation requirements. In a compact way, all the system components are placed on the frame, including generator, cooling radiator, exhaust system, fuel tank and starter battery. Everything is meticulously tested and connected in our workshop, resulting in an easy plug & play system for your specific application.



System units for UN vehicles: The power to keep it cool

Custom developed WhisperPower generator systems have been used in army shelters and vehicles for several years. We have developed around one hundred W-SQ8 units for UN applications in the Middle East. These heavy duty units easily supply the required power in peacekeeping Hummer vehicles. In outside temperatures far above 40° C they power air conditioning and communication equipment.

We have listed a few examples below.

Every system is built on a carriage and includes a radiator, starter battery and fuel tank. The three-cylinder Mitsubishi motor and 230 V generator are water-cooled to minimise the chance of dirty air and sand entering the installation.

Units for shelters and command centres

The gensets and generator systems designed by WhisperPower will operate even in the toughest

Over recent years WhisperPower has supplied heavy duty systems for use in vehicles, vessels and

command centres. Each system is custom designed in accordance with the supplied specifications.

conditions. They are used in increasingly diverse applications by police, fire crews, the army and filmmakers.

WhisperPower can be found in an increasing number of behind-the-scenes locations such as the command centre in the movable container from the Kennemerland fire brigade (NL). The custom-made generator system was delivered complete and includes radiators for cooling, an exhaust system and all other necessary built-in components.



Specific approvals for our products

All WhisperPower products are designed in compliance with CE regulations and manufactured following the relevant ISO rules. Specific type approvals can be obtained at request, like GL, DNV, Lloyds or ABS. In those cases we will make a detailed quotation for the extra costs related to the certification process. Most of our generator products are in compliance as standard with Russian River Register rules, which are valid for Russia.

For defence applications we have the ability to design and manufacture according to NATO specifications.















Delivered anywhere, at any time WhisperPower Service & Support



WhisperPower's service and support goes way beyond production and sales. We remain responsible for our products, systems and accessories, providing all necessary service and support before, during and after your purchase. This ranges from systems recommendations and installation to first class service for maintenance and repairs.

Bespoke system advice

Our engineers and advisors have a wealth of experience in the development and realisation of electrical power systems and are always available to help you plan your own. This includes installing a genset or genverter and more complex systems. Our designers will ensure the ideal set-up and a system with optimal efficiency, even when combining your generator system with fuel cells or solar or wind generator power.

Global sales & distribution network

The growing network of WhisperPower dealers and distributors covers the world. professionals are available for servicing mobile, maritime or domestic applications.

Accurate installation and system set-up

Whenever possible, WhisperPower's technical team will take care of commisioning of your generator system as soon as it is delivered. In several countries - including those in the Benelux region this service is included in our product offer. This ensures that your system is installed in accordance with the right guidelines and conditions. Contact us for more information about the terms and conditions.

Our starting point: On-site service

The representatives in our network will provide you with service and technical support in case of repairs or malfunctions. Where possible they will help you on site, wherever you may be in the world.

24/7 Hotline for Service & Support

Our technical service is available in case of malfunctions or repairs. Contact us directly 24/7 from anywhere in the world via the international WhisperPower Hotline Service & Support line on +31 512 571 555.

We will provide support ourselves where possible, or bring you into contact with our local representative.

Periodical training: Up-to-date expertise


Expertise is the foundation for the best service. Every WhisperPower representative has up-to-date knowledge and the benefit of our global experience. Via periodical training courses we ensure our specialists have the latest information on installations and applications as well as our product range. As a result you are guaranteed that WhisperPower offers more than product and packaging: We offer you our expertise as standard.

Minimal downtime during repairs

If necessary, WhisperPower will carry out repairs or maintenance of our products at another location, in a regional workshop or at our head office. In most cases you will be provided with a replacement solution to ensure that your system downtime is kept to a minimum.

Up-to-date product specifications

Detailed specifications of the WhisperPower products are available on our website and in brochures and manuals. As we are continuously improving our products, specifications are subject to change without





smart energy solutions

Long-term peace of mind The WhisperPower WarrantyPlan



When purchasing our products and systems, you always have the certainty of a dedicated WhisperPower WarrantyPlan. This plan covers as standard the costs of repairs and/or replacement of defective parts when products are used in 'normal' circumstances.

The conditions for the WhisperPower WarrantyPlan are specific to the product and the use thereof in your system. The standard warranty term for equipment is two years. With an authorised system installations maintenance contract, the warranty term is extended to five years.

The warranty term for generator systems is based on a maximum number of operating hours. For 3000/3600 rpm sets the maximum is 1000 operating hours, for 1500/1800 rpm sets and our Genverter 7i and 50/100/200/kW models the limit has been set at 2000 operating hours. Extra costs for installation, travel and transport are not included, unless agreed otherwise.

More information about the exact conditions of the WhisperPower WarrantyPlan is available on our website.

References (selection)





MARINE REFERENCES

- Baltic Yachts Nautor Swan Siltala Yachts Nauticat Hallberg Rassy Malo Yachts
- Najad Nord West Yachts Windy Yachts Nimbus X Yachts Linssen Yachts
- Contest Yachts C-Yacht Sturier Yachts Wim Van Der Valk Yachts Pacific Yachts
- Van Der Heijden Yachts Neptunus Shipbuilding Jachtwerf Mulder De Boarnstream
- De Alm Jachtbouw Atlantic K&M Jachtbouw Holterman Yachts Consonant Yachts
- Grootschip Damen Shipyard Group Jachtwerf Gruno Pedro Boat Pikmeerkruiser
- Rapsody Yachts Davinci Yachts Smelne Yachts Vri-Jon Vacance Spirit Yachts
- Privateer Northshore Yachts Vennekens Jeanneau Beneteau Menorquin
- Rodman Discovery Yachts Oyster Yachts Rustler Yachts Braidbair Narrowboats
- Aquastar Piper Dutch Barges Faeton Yachts, S.L. Cockwells Boatbuilder

MOBILE/LAND BASED REFERENCES

- Dutch Police (Koninklijke Marechaussee), The Netherlands United Nations Troops In The Middle East (Humvee's), Middle East
- Beijing Zhonglifeeng Science Development Corporation Co Ltd., China Van Venrooy Special Vehicle Construction, The Netherlands
- Kongsberg Defence And Aeropspace, Norway Cuppers Carrosserieën B.V., The Netherlands Vtm Vlamish Broadcasting, Belgium
- $\bullet \ \, \text{Boeckmann Fahrzeugwerke, Germany} \bullet \ \, \text{Whittaker Horseboxes, United Kingdom} \bullet \ \, \text{Roelofsen Horseboxes, The Netherlands}$
- Cebotec Commercial Engineering & Body Technology, United Kingdom Rohde & Schwarz, Singapore Studiotech Sa, Belgium
- Carrosserie Elenbaas, The Netherlands Ketterer Spezialfahrzeuge Ag, Germany Karhof Special Vehicle Construction, The Netherlands

• Chongqing Dima Industry Co Ltd., China • Vdl / Berkhof Coach Company, The Netherlands • Reydams Special Cars Building, Belgium

- Moeyersons, Belgium Fire Fighting Haarlem, The Netherlands Tam Shelter Construction As, Norway Action Mobil, Austria
- Dutch Broadcasting, The Netherlands Evolution Sonderfahrzeuge, Germany Beijing Police, China Honac Pon, The Netherlands
- Engineer Service, Ukraine Scott Medical Ltd., United Kingdom Chongqing Dima Industry Co Ltd., China Hymer Mobil, Germany
- JS Fraser Specialist Coachbuilders, United Kingdom

References Summary: These companies use Whisper generator systems



smart energy solutions

smart energy solutions



POP-UP EXHIBITION WALL

Available for in-house shows or small exhibitions, together with dummy-models of our various products. Dummy-units can be provided at any time



State-of-the-art information material: brochures, leaflets, catalogue, most of them also available in other languages such as German, French, Spanish, Italian, Chinese and Dutch of course



WhisperPower marketing Professional promotional support



Our global multi-media approach has put our name on the world map already as a premium systems supplier. We provide our business partners with attractive display material, well designed brochures and various other promotional items. We are always prepared to offer active sales support. Here we show a few examples of our marketing tool kit.







The new WhisperPower catalogue is now available in English and Dutch.

German, Spanish, French, Chinese to follow (Q4 2010)



Our WhisperNews glossy magazine keeps you informed and up-to-date on company developments and progress



Our technical sales partners can be recognized by our service dealer sign on their building or vehicle



WhisperPower cap









On our website you will find the latest information and news, go to

www.whisperpower.com

An attractive line of promotional wear is available for shows and events

Information and contact Adresses

For more information and advice about WhisperPower products and services you can contact our local distributors and technical sales partners.

For an up to date list of adresses and phone numbers go to www.whisperpower.com.

HEADQUARTERS: WhisperPower BV,

Kelvinlaan 82, 9207 JB Drachten, The Netherlands, Tel: +31 (0) 512 571 550, Fax: +31 (0) 512 571 599, info@whisperpower.com www.whisperpower.com

UNITED KINGDOM & IRELAND

Tel: +44 (0) 77 8092 8997

SPAIN & PORTUGAL

Tel: +34 608 733 369

GERMANY

Tel: +49 151 157 590 10

FRANCE

Tel: +33 6 1007 6302

CHINA 上海威仕博动力系统有限公司

B-1F, No.1 building, No.185, Jiaoji Road, Putuo District, SHANGHAI, 200333, CHINA

SALES INTERNATIONAL:

Tel: +31 (0) 512 571 565 sales@whisperpower.com

TECHNICAL SUPPORT:

Tel: +31 (0) 512 571 565 service@whisperpower.com

SERVICE & SUPPORT HOTLINE: (24/7)

Tel: +31 (0) 512 571 555 Fax: +31 (0) 512 571 599



























Technical sales partner:





smart energy solutions